

# Termination Insensitive Mixer, 5 MHz - 1500 MHz

Rev. V5

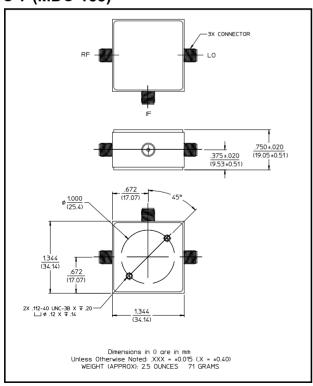
#### **Features**

- Low VSWR
- · Conversion Loss: 6 dB Typical Midband
- LO-RF Isolation: 35 dB Typical Midband
- Conversion Loss Flatness: 1.5 dB Typical
- Impedance: 50 Ohms Nominal
- Maximum Input Power: 300 mW max. @ 25°C, Derated linearly to 85°C @ 3.2 mW/°C
- IF Port Current: 50 mA Max.
- MIL-STD-883 Screening Available

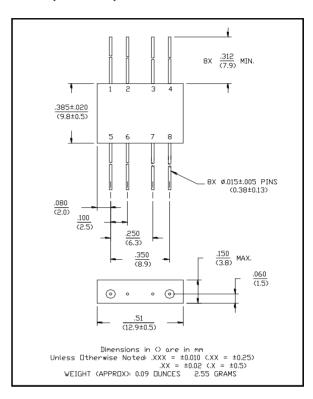
## **Description**

Transformers convert the LO and RF paths to balanced lines connecting to a low barrier, Schottky diode ring quad. These transformers help provide excellent isolation between ports. Conversion Loss is low. The direct connection of the IF port to the diode quad allows these mixers to be used as phase detectors and bi-phase modulators. Advanced transformer design yields improved VSWR.

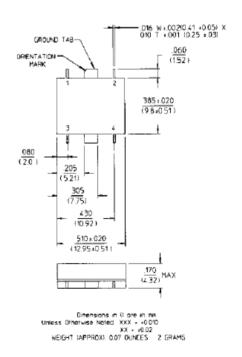
## C-7 (MDC-158)



### FP-2 (MD-158)



## SF-1 (MDS-158)



1

# MD- / MDC- / MDS-158



# Termination Insensitive Mixer, 5 MHz - 1500 MHz

Rev. V5

## Electrical Specifications<sup>1</sup>: T<sub>A</sub> = -55°C to +85°C

Parameter	Test Conditions	Frequency	Units	Min	Тур	Max
Frequency Range	RF, LO Ports IF Port	5 - 1500 DC - 1000	MHz MHz	_	_	_
Conversion Loss		5 - 1000 MHz 5 - 1300 MHz 5 - 1500MHz	dB dB dB	_	_	7.0 9.0 10.0
Isolation	LO to RF	5 – 1500 MHz 5 - 1000 MHz 5 - 600 MHz	dB dB dB	20 25 30		
	LO to IF	5 – 1500 MHz 5 - 1000 MHz	dB dB	17 20	_	_
	RF to IF	5 – 1500 MHz 5 - 1000 MHz 5 - 600 MHz	dB dB dB	8 18 20	_ _ _	_ _ _
DC Polarity	Negative	_	_	_	_	_
DC Offset			mV	_	<u>&lt;</u> 1	_
RF Input	1 dB Compression 1 dB Desensitization		dBm dBm	_	+1 -1	_
SSB Noise Figure	Within 1 dB of Conversion Loss Max.	_	_	_	_	_
Typical Two Tone IM Ratio	With –10 dBm input, each input 60 MHz and 70 MHz IF	300 MHz 1000 MHz	dB dB	_	50 48	_

<sup>1.</sup> All specifications apply when operated at +7 dBm available LO power with 50 Ohm source and load impedance.

# Pin Configuration (MD-158)

Pin No.	Function	Pin No.	Function
1	GND	5	LO
2	GND	6	GND
3	GND	7	GND
4	IF	8	RF

# **Pin Configuration (MDS-158)**

Pin No.	Function	Pin No.	Function
1	GND	3	LO
2	IF	4	RF

# Absolute Maximum Ratings (MDS-158) 4

Parameter	Absolute Maximum
Max Input Power⁵	300mW
Total Power	350 mW Derated at 85°C @ 3.2 mW/°C
LO Power	+24 dBm

<sup>4.</sup> Operation of this device above any one of these parameters may cause permanent damage.

<sup>2.</sup> For MDC-158 add 1.0 dB to conversion loss.

<sup>5.</sup> Ambient Temperature  $(T_A) = +25^{\circ}C$ 

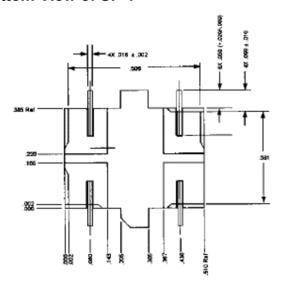
# MD- / MDC- / MDS-158



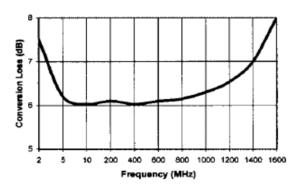
Termination Insensitive Mixer, 5 MHz - 1500 MHz

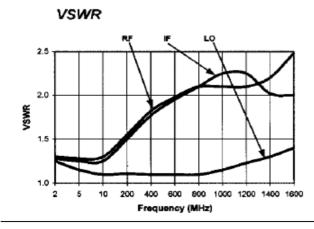
Rev. V5

#### **Bottom View of SF-1**

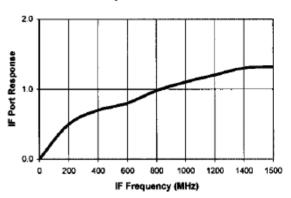


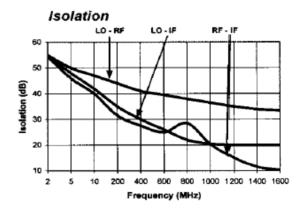
# Typical Performance Curves Conversion Loss



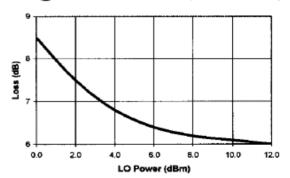


### IF Port Response





#### Conversion Loss vs. LO Power (RF @ 1000 MHz—10 dBm, IF = 50 MHz)



# **MD-/MDC-/MDS-158**



Termination Insensitive Mixer, 5 MHz - 1500 MHz

Rev. V5

#### M/A-COM Technology Solutions Inc. All rights reserved.

Information in this document is provided in connection with M/A-COM Technology Solutions Inc ("MACOM") products. These materials are provided by MACOM as a service to its customers and may be used for informational purposes only. Except as provided in MACOM's Terms and Conditions of Sale for such products or in any separate agreement related to this document, MACOM assumes no liability whatsoever. MACOM assumes no responsibility for errors or omissions in these materials. MACOM may make changes to specifications and product descriptions at any time, without notice. MACOM makes no commitment to update the information and shall have no responsibility whatsoever for conflicts or incompatibilities arising from future changes to its specifications and product descriptions. No license, express or implied, by estoppels or otherwise, to any intellectual property rights is granted by this document.

THESE MATERIALS ARE PROVIDED "AS IS" WITHOUT WARRANTY OF ANY KIND, EITHER EXPRESS OR IMPLIED, RELATING TO SALE AND/OR USE OF MACOM PRODUCTS INCLUDING LIABILITY OR WARRANTIES RELATING TO FITNESS FOR A PARTICULAR PURPOSE, CONSEQUENTIAL OR INCIDENTAL DAMAGES, MERCHANTABILITY, OR INFRINGEMENT OF ANY PATENT, COPYRIGHT OR OTHER INTELLECTUAL PROPERTY RIGHT. MACOM FURTHER DOES NOT WARRANT THE ACCURACY OR COMPLETENESS OF THE INFORMATION, TEXT, GRAPHICS OR OTHER ITEMS CONTAINED WITHIN THESE MATERIALS. MACOM SHALL NOT BE LIABLE FOR ANY SPECIAL, INDIRECT, INCIDENTAL, OR CONSEQUENTIAL DAMAGES, INCLUDING WITHOUT LIMITATION, LOST REVENUES OR LOST PROFITS, WHICH MAY RESULT FROM THE USE OF THESE MATERIALS.

MACOM products are not intended for use in medical, lifesaving or life sustaining applications. MACOM customers using or selling MACOM products for use in such applications do so at their own risk and agree to fully indemnify MACOM for any damages resulting from such improper use or sale.