GaAs SPDT Terminated Switch DC - 2.5 GHz



MASWSS0180

Rev. V3

Features

- Very Low Power Consumption
- High Isolation: 30 dB up to 2 GHz
- Very High Intercept Point: 46 dBm IP₃
- Nanosecond Switching Speed
- Temperature Range: -40°C to +85°C
- Lead-Free SOIC-8 Package
- RoHS* Compliant Version of SW-338

Applications

- ISM
- Wireless Networking & Communication

Description

The MASWSS0180 is a GaAs MMIC SPDT terminated switch in a lead-free SOIC 8-lead surface mount plastic package. This switch is ideally suited for use where very low power consumption is required.

Typical applications include transmit/receive switching, switch matrices, and filter banks in systems such as radio and cellular equipment, PCM, GPS, fiber optic modules, and other battery powered radio equipment.

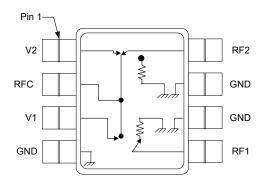
The MASWSS0180 is fabricated with a monolithic GaAs MMIC using a mature 1-micron process. The process features full chip passivation for increased performance and reliability.

Ordering Information^{1,2}

Part Number	Package
MASWSS0180	Bulk Packaging
MASWSS0180TR-3000	3000 piece reel
MASWSS0180SMB	Sample Test Board

- 1. Reference Application Note M513 for reel size information.
- 2. All sample boards include 5 loose parts.

Functional Schematic



Pin Configuration

Pin#	Function		
1	V2		
2	RF Common		
3	V1		
4, 6, 7	Ground		
5	RF Port 1		
8	RF Port 2		

Handling Procedures

Please observe the following precautions to avoid damage:

Static Sensitivity

Gallium Arsenide Integrated Circuits are sensitive to electrostatic discharge (ESD) and can be damaged by static electricity. Proper ESD control techniques should be used when handling these devices.

^{*} Restrictions on Hazardous Substances, compliant to current RoHS EU directive.



MASWSS0180

Rev. V3

Electrical Specifications: $T_A = 25$ °C, $V_C = 0$ V / -2.9 V, $Z_0 = 50$ Ω

Parameter	Test Conditions		Min.	Typ. ³	Max.
Insertion Loss	DC - 0.5 GHz 0.5 - 1.0 GHz 1.0 - 2.0 GHz		_	0.55 0.60 0.65	0.7 —
Isolation	DC - 0.5 GHz 0.5 - 1.0 GHz 1.0 - 2.0 GHz		 36 	50 43 35	_
VSWR On/Off	DC - 2.0 GHz		_	1.1:1	_
T _{RISE} , T _{FALL}	10% to 90% RF, 90% to 10 % RF		_	10	_
T _{ON} , T _{OFF}	50% Control to 90% RF, 50% Control to 10% RF		_	20	_
Transients	In-Band		_	25	_
1 dB Compression Point	Input Power 50 MHz @ 2.9 V 1 GHz @ 2.9 V 50 MHz @ 5.0 V 1 GHz @ 5.0 V		_	15 16 26 27	
2nd Order Intercept	Measured Relative to Input Power (for two-tone input power up to +5 dBm) 50 MHz @ 2.9 V 1 GHz @ 2.9 V 50 MHz @ 5.0 V 1 GHz @ 5.0 V			46 52 63 82	_
3rd Order Intercept	Measured Relative to Input Power (for two-tone input power up to +5 dBm) 50 MHz @ 2.9 V 1 GHz @ 2.9 V 50 MHz @ 5.0 V 1 GHz @ 5.0 V		_	27 27 47 50	_
Control Current	V _C = 2.9 V		_	15	35

^{3.} Typical values represent performance at middle of frequency range noted.

Truth Table⁴

Control Inputs		Condition of Switch RF Common to Each RF Port	
V1	V2	RFC-RF1	RFC-RF2
1	0	ON	OFF
0	1	OFF	ON

^{4.} $0 = 0 \text{ V} \pm 0.2 \text{ V}$, 1 = -2.9 V to -5.0 V

Absolute Maximum Ratings^{5,6}

Parameter	Absolute Maximum
Input Power	27 dBm @ 0.05 GHz 34 dBm @ 0.5 - 2.0 GHz
Control Voltage	-8.5 V <u><</u> V _C <u><</u> + 5 V
Operating Temperature	-40°C to +85°C
Storage Temperature	-65°C to +150°C

^{5.} Exceeding any one or combination of these limits may cause permanent damage to this device.

MACOM does not recommend sustained operation near these survivability limits.

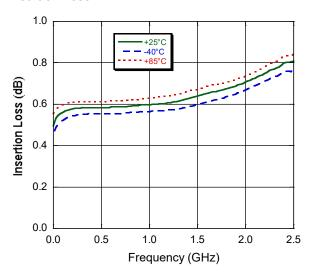


MASWSS0180

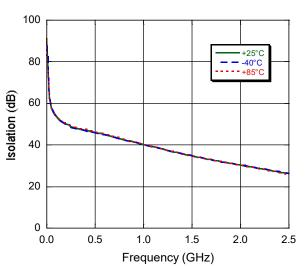
Rev. V3

Typical Performance Curves

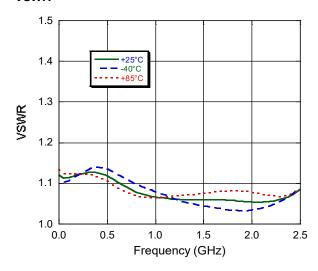
Insertion Loss



Isolation



VSWR



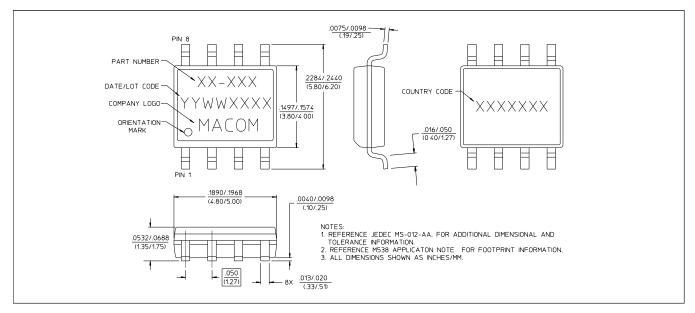
GaAs SPDT Terminated Switch DC - 2.5 GHz



MASWSS0180

Rev. V3

Lead-Free SOIC-8[†]



[†] Reference Application Note M538 for lead-free solder reflow recommendations. Meets JEDEC moisture sensitivity level 1 requirements.

GaAs SPDT Terminated Switch DC - 2.5 GHz



MASWSS0180

Rev. V3

MACOM Technology Solutions Inc. ("MACOM"). All rights reserved.

These materials are provided in connection with MACOM's products as a service to its customers and may be used for informational purposes only. Except as provided in its Terms and Conditions of Sale or any separate agreement, MACOM assumes no liability or responsibility whatsoever, including for (i) errors or omissions in these materials; (ii) failure to update these materials; or (iii) conflicts or incompatibilities arising from future changes to specifications and product descriptions, which MACOM may make at any time, without notice. These materials grant no license, express or implied, to any intellectual property rights.

THESE MATERIALS ARE PROVIDED "AS IS" WITH NO WARRANTY OR LIABILITY, EXPRESS OR IMPLIED, RELATING TO SALE AND/OR USE OF MACOM PRODUCTS INCLUDING FITNESS FOR A PARTICULAR PURPOSE, MERCHANTABILITY, INFRINGEMENT OF INTELLECTUAL PROPERTY RIGHT, ACCURACY OR COMPLETENESS, OR SPECIAL, INDIRECT, INCIDENTAL, OR CONSEQUENTIAL DAMAGES WHICH MAY RESULT FROM USE OF THESE MATERIALS.

MACOM products are not intended for use in medical, lifesaving or life sustaining applications. MACOM customers using or selling MACOM products for use in such applications do so at their own risk and agree to fully indemnify MACOM for any damages resulting from such improper use or sale.