Connectorized Millimeter Wave Reflective SPST Switch with TTL Driver, 1 - 26.5 GHz



MASW-011138-CS02xx

Rev. V3

Features

- Hermetic SPST Reflective Switch
- 2.4 mm Field Replaceable RF Connectors
- +5 V, -10 V, TTL Driver
- 2.0 dB Insertion Loss at 26.5 GHz
- 50 dB Isolation at 26.5 GHz
- 1.9:1 VSWR at 26.5 GHz
- 37 ns T_{ON} Switching Speed
- Weight: 28 grams (CS0292) / 29 grams (CS0240)
- Non-RoHS Part

Applications

- Aerospace and Defense
- Space

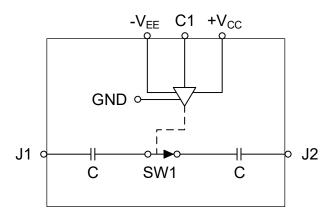
Description

The MASW-011138 is a 1.0 - 26.5 GHz reflective SPST that uses 2.4 mm RF replaceable connectors with an integrated TTL driver operating with +5 VDC and -10 VDC. This product provides an exceptional isolation to insertion loss ratio, with 37 ns switching speed in a compact, $1.2^{\circ} \times 1.0^{\circ} \times 0.5^{\circ}$ metal housing. It is ideally suited for applications requiring hermetic hardware enclosures.

Upon request available as a fully RoHS compliant module for commercial applications.



Functional Schematic



Port Configuration¹

Port Description	Function		
J1	RF Input		
J2	RF Output		
C1	TTL Logic Control		
+V _{CC}	+5 VDC		
-V _{EE}	-10 VDC		
GND	RF & DC Voltage Ground Return		

1. The RF ground is provided through the RF connectors and the metal housing. The driver ground is provided through the DC feedthrus and the metal housing.

* Restrictions on Hazardous Substances, compliant to current RoHS EU directive.

Package

bulk

bulk

MACOM Technology Solutions Inc. (MACOM) and its affiliates reserve the right to make changes to the product(s) or information contained herein without notice. Visit www.macom.com for additional data sheets and product information.

Ordering Information

Part Number

MASW-011138-CS0292

MASW-011138-CS0240

¹



MASW-011138-CS02xx

Rev. V3

Electrical Specifications: $T_A = 25^{\circ}C$, $P_{IN} = 0$ dBm (unless otherwise defined), $Z_0 = 50 \Omega$, DC Power = +5V @ +32 mA, -10 V @ -0.4 mA

Parameter	Test Conditions	Units	Min.	Тур.	Max.
Insertion Loss (J1-J2)	1.0 - 26.5 GHz	dB	_	2	2.5
Return Loss (J1-J2)	1.0 - 26 .5 GHz	dB	_	11	—
Isolation (J1-J2)	1.0 - 26 .5 GHz	dB	37	49	—
Switching Speed (T _{ON})	F = 10 GHz, 100 kHz TTL repetition rate (50% Control Voltage - 90% RF Voltage)	ns		37	_
Switching Speed (T _{OFF})	F = 10 GHz, 100 kHz TTL repetition rate (50% Control Voltage - 10% RF Voltage)	ns	_	32	_
CW Incident Power ²	12 GHz	dBm	_	30	_
Input IP2	F1 = 2.000 GHz, F2 = 2.010 GHZ P1 = P2 Input Tone Power = 10 dBm	dBm	_	71	_
Input IP3	F1 = 2.000 GHz, F2 = 2.010 GHZ P1 = P2 Input Tone Power = 10 dBm	dbm	_	38	—

2. Maximum source and load VSWR = 1.2:1

Nominal Operating Conditions⁵

Parameter	Nominal Value
CW Input Power	+30 dBm @ +25°C +27 dBm @ +85°C
DC Operating Voltage +V _{CC} -V _{EE}	+5 V -10 V
TTL Logic Voltage "0" "1"	0.0 V to 0.8 V 2.0 V to 5.0 V
Operating Temperature	-40°C to +85°C
Storage Temperature	-65°C to +150°C

3. Exceeding any one or combination of these limits may cause permanent damage to this device.

 MACOM does not recommend sustained operation near ANY of these maximum survivability limits.

 Operating at nominal conditions with T_J ≤ +175°C will ensure MTTF > 1 x 10⁶ hours.

Maximum Survivability Ratings ^{3,4}

Parameter	Absolute Maximum
CW Input Power	+25 dBm @ +95°C
DC Operating Voltage +V _{CC} -V _{EE}	+4.5 V to +5.5 V -15 V to -10 V
TTL Logic Voltage "0" "1"	0.0 V to 0.8 V 2.0 V to 5.0 V
Operating Temperature	-55°C to +95°C
Storage Temperature	-65°C to +150°C

MACOM Technology Solutions Inc. (MACOM) and its affiliates reserve the right to make changes to the product(s) or information contained herein without notice. Visit <u>www.macom.com</u> for additional data sheets and product information.



MASW-011138-CS02xx Rev. V3

TTL Logic to RF Truth Table (Logic 0 = 0 V, Logic 1 = +5 V) Insertion Loss Bias State = -10 V @ -0.4 mA Isolation Bias State = +5 V @ +32 mA

RF State	TTL Logic Control (C1)
J1-J2 Insertion Loss	1
J1-J2 Isolation	0

IMPORTANT:

The TTL driver in the MASW-011138 SPST does NOT use reverse polarity protection for the +V_{CC} and -V_{EE} voltage inputs. The MASW-011138 can be damaged if +V_{CC} and -V_{EE} voltage inputs are reversed.

Handling Procedures

Please observe the following precautions to avoid damage:

Static Sensitivity

These electronic devices are sensitive to electrostatic discharge (ESD) and can be damaged by static electricity. This product is defined as Class 2. Proper ESD control techniques should be used when handling these devices.

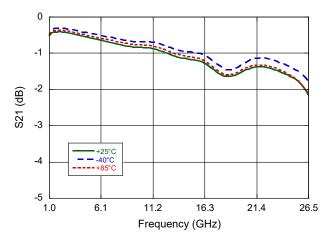
Connectorized Millimeter Wave Reflective SPST Switch with TTL Driver, 1 - 26.5 GHz



MASW-011138-CS02xx Rev. V3

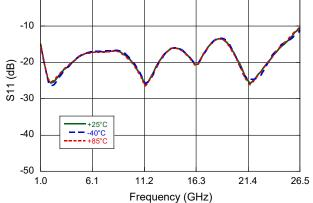
Typical Performance Curves

Insertion Loss (J1-J2)

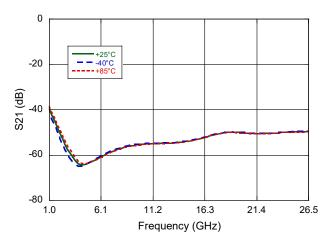


0 -10

Return Loss (J1-J2)



Isolation (J1-J2)



MACOM Technology Solutions Inc. (MACOM) and its affiliates reserve the right to make changes to the product(s) or information contained herein without notice. Visit www.macom.com for additional data sheets and product information.

Connectorized Millimeter Wave Reflective SPST Switch with TTL Driver, 1 - 26.5 GHz

Outline Drawing: CS0292



MASW-011138-CS02xx

Rev. V3

1 00 2X 2.92mm CONNECTOR (.250-36 UNS-2A THD) 4X Ø .096 THRU .800 .34 -.00 \oplus 0 0 MACOM MASW-011138-C XXXX 1.20 1.000 σ 50 L1: PART NUMBER. L2: SERIAL NUMBER L3: DATE CODE .91 23 SSMA CONNECTOR (#10-36 UNS-2A THD) TOP VIEW ġ 332 ŝ 4 BOT IEW .25 φ 1 5 0 .29 Material: Aluminum 6061-T651 Finish: Top and bottom surfaces coated with chemical film per MIL-C-5541, Class 1A, Type 1. Housing walls Gold plated per MIL-DTL-45204D (50 μ in. min.). Weight: 28 grams

 † Meets JEDEC moisture sensitivity level (MSL) 1 requirements.

5

MACOM Technology Solutions Inc. (MACOM) and its affiliates reserve the right to make changes to the product(s) or information contained herein without notice. Visit <u>www.macom.com</u> for additional data sheets and product information.

Connectorized Millimeter Wave Reflective SPST Switch with TTL Driver, 1 - 26.5 GHz

Outline Drawing: CS0240



MASW-011138-CS02xx

Rev. V3

.00 2X 2.40mm CONNECTOR (M7 x .75-6g THD) 4X Ø .096 THRU 800 - .40 -.00 0 \oplus Ο масом MASW-011138-CS XXXX YYWW œ 1.20 1.000 .50 σ . L1: PART NUMBER. L2: SERIAL NUMBER L3: DATE CODE ۲ .91 .99 VEE +VCC GND GND Φ Φ .23 SSMA CONNECTOR (#10-36 UNS-2A THD) ġ TOP VIEW RF SIDE 8 32 BOTTOM VIEW ł \mathbb{G} .25 ₽ • 0 29 Material: Aluminum 6061-T651 Finish: Top and bottom surfaces coated with chemical film per MIL-C-5541, Class 1A, Type 1. Housing walls Gold plated per MIL-DTL-45204D (50 μ in. min.). Weight: 29 grams

 † Meets JEDEC moisture sensitivity level (MSL) 1 requirements.

6

MACOM Technology Solutions Inc. (MACOM) and its affiliates reserve the right to make changes to the product(s) or information contained herein without notice. Visit <u>www.macom.com</u> for additional data sheets and product information.



MASW-011138-CS02xx Rev. V3

MACOM Technology Solutions Inc. ("MACOM"). All rights reserved.

These materials are provided in connection with MACOM's products as a service to its customers and may be used for informational purposes only. Except as provided in its Terms and Conditions of Sale or any separate agreement, MACOM assumes no liability or responsibility whatsoever, including for (i) errors or omissions in these materials; (ii) failure to update these materials; or (iii) conflicts or incompatibilities arising from future changes to specifications and product descriptions, which MACOM may make at any time, without notice. These materials grant no license, express or implied, to any intellectual property rights.

THESE MATERIALS ARE PROVIDED "AS IS" WITH NO WARRANTY OR LIABILITY, EXPRESS OR IMPLIED, RELATING TO SALE AND/OR USE OF MACOM PRODUCTS INCLUDING FITNESS FOR A PARTICULAR PURPOSE, MERCHANTABILITY, INFRINGEMENT OF INTELLECTUAL PROPERTY RIGHT, ACCURACY OR COMPLETENESS, OR SPECIAL, INDIRECT, INCIDENTAL, OR CONSEQUENTIAL DAMAGES WHICH MAY RESULT FROM USE OF THESE MATERIALS.

MACOM products are not intended for use in medical, lifesaving or life sustaining applications. MACOM customers using or selling MACOM products for use in such applications do so at their own risk and agree to fully indemnify MACOM for any damages resulting from such improper use or sale.

⁷

MACOM Technology Solutions Inc. (MACOM) and its affiliates reserve the right to make changes to the product(s) or information contained herein without notice. Visit <u>www.macom.com</u> for additional data sheets and product information.