2 Way Power Divider 5 - 1200 MHz

Features

- Surface mount
- 2 Way
- 0 Degree
- 75 Ohm
- Available on tape and reel
- RoHS compliant and lead free

Description

MACOM's MAPD-011020 is a 2 way 0° power divider in a low cost, surface mount package. Ideally suited for high volume broadband CATV applications.

Parameter	Conditions	Units	Min	Тур	Max
Frequency Range		MHz	5		1200
Impedance		Ω		75	
Insertion Loss	5 - 500 MHz 500 - 870 MHz 870 - 1002 MHz 1002 - 1200 MHz	dB dB dB dB		0.4 0.7 0.9 1.2	0.6 1.0 1.3 1.9
Amplitude Balance	5 - 500 MHz 500 - 870 MHz 870 - 1002 MHz 1002 - 1200 MHz	dB dB dB dB		0.0 0.0 0.0 0.01	±0.1 ±0.2 ±0.3 ±0.4
Phase Balance	5 - 500 MHz 500 - 870 MHz 870 - 1002 MHz 1002 - 1200 MHz	0 0 0 0	- - - -	0.0 0.6 1.5 2.2	±1.5 ±2.8 ±3.5 ±4.7
Input Return Loss	5 - 500 MHz 500 - 1002 MHz 1002 - 1200 MHz	dB dB dB	22 20 13	27 27 20	
Output Return Loss	5 - 1002 MHz 1002 - 1200 MHz	dB dB	20 17	32.1 23.3	-
Isolation	5 - 870 MHz 870 - 1002 MHz 1002 - 1200 MHz	dB dB dB		32.3 23.0 20.0	20 19 17

Electrical Specifications: $Z_0 = 75\Omega$, $T_A = 25^{\circ}C$, $P_{in} = 0dBm$

1

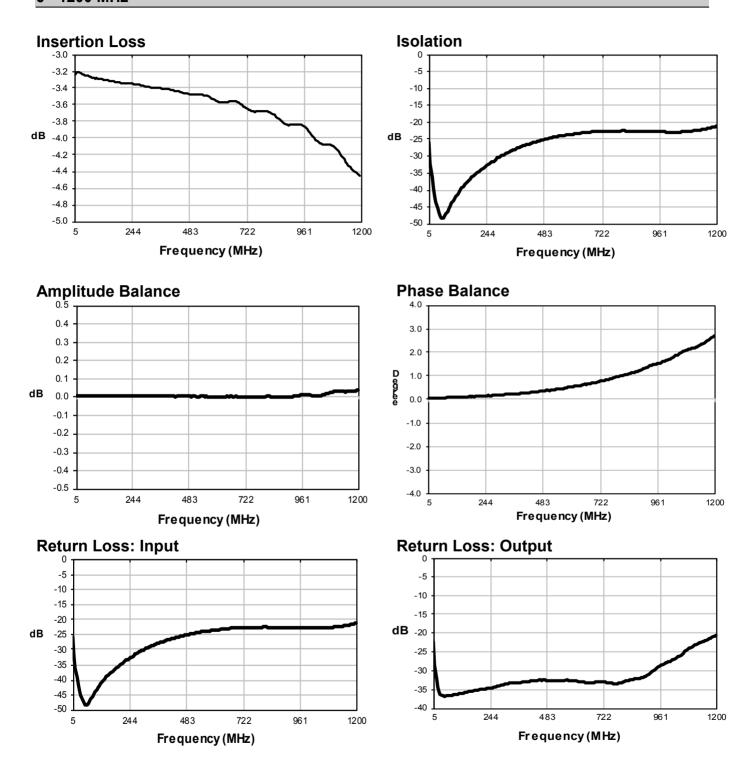
МАСОМ

Rev. V1



M/A-COM Technology Solutions Inc. (MACOM) and its affiliates reserve the right to make changes to the product(s) or information contained herein without notice. Visit <u>www.macom.com</u> for additional data sheets and product information.

2 Way Power Divider 5 - 1200 MHz



Electrical Specifications: $Z_0 = 75\Omega$, $T_A = 25^{\circ}C$, $P_{in} = 0dBm$

2

M/A-COM Technology Solutions Inc. (MACOM) and its affiliates reserve the right to make changes to the product(s) or information contained herein without notice. Visit <u>www.macom.com</u> for additional data sheets and product information.



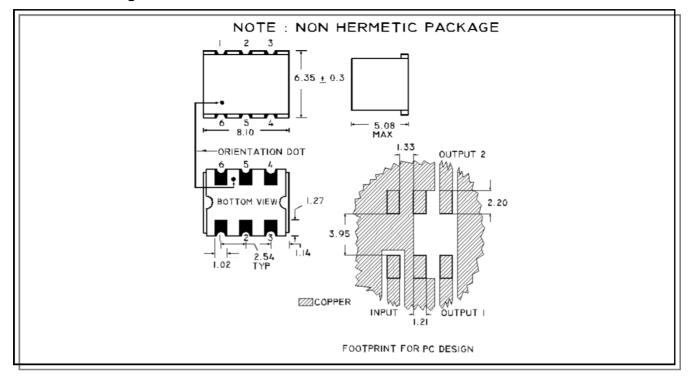
Rev. V1

2 Way Power Divider

5 - 1200 MHz

Rev. V1

Outline Drawing



1. Dimensions in mm.

- 2. Tolerance: ±0.2mm unless otherwise noted.
- 3. Model number and lot code are printed on the reel.
- 4. Finish: Electroless nickel immersion gold (ENIG)

ΜΛΟΜ

2 Way Power Divider 5 - 1200 MHz



Rev. V1

MACOM

Tape & Reel Information

Parameter	Units	Value
Qty per reel	-	900
Reel Size	mm	330
Tape Width	mm	16.00
Pitch	mm	12.00
Ao	mm	7.01
Во	mm	8.61
Ко	mm	5.23
Orientation	-	F15
Reference Application Note ANI-019 for orientation		

Ordering Information

Part Number	Description	
MAPD-011020	Tape & Reel	

Recommended Maximum Ratings

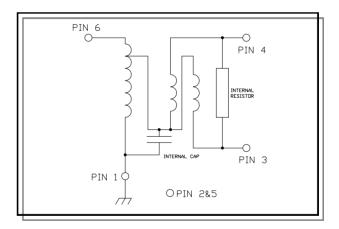
Parameter	Units	Min	Max
Input Power	W		1
DC Current	W		0.125
Operating Temperature Range	°C	-40	+85

Full temperature plots available on request

Pin Configuration

Pin No.	Function	
1	Ground	
2	Not Connected	
3	Output 1	
4	Output 2	
5	Not Connected	
6	Input	

Schematic



M/A-COM Technology Solutions Inc. (MACOM) and its affiliates reserve the right to make changes to the product(s) or information contained herein without notice. Visit <u>www.macom.com</u> for additional data sheets and product information.

2 Way Power Divider 5 - 1200 MHz



Rev. V1

M/A-COM Technology Solutions Inc. All rights reserved.

Information in this document is provided in connection with M/A-COM Technology Solutions Inc ("MACOM") products. These materials are provided by MACOM as a service to its customers and may be used for informational purposes only. Except as provided in MACOM's Terms and Conditions of Sale for such products or in any separate agreement related to this document, MACOM assumes no liability whatsoever. MACOM assumes no responsibility for errors or omissions in these materials. MACOM may make changes to specifications and product descriptions at any time, without notice. MACOM makes no commitment to update the information and shall have no responsibility whatsoever for conflicts or incompatibilities arising from future changes to its specifications and product descriptions. No license, express or implied, by estoppels or otherwise, to any intellectual property rights is granted by this document.

THESE MATERIALS ARE PROVIDED "AS IS" WITHOUT WARRANTY OF ANY KIND, EITHER EXPRESS OR IMPLIED, RELATING TO SALE AND/OR USE OF MACOM PRODUCTS INCLUDING LIABILITY OR WARRANTIES RELATING TO FITNESS FOR A PARTICULAR PURPOSE, CONSEQUENTIAL OR INCIDENTAL DAMAGES, MERCHANTABILITY, OR INFRINGEMENT OF ANY PATENT, COPYRIGHT OR OTHER INTELLECTUAL PROPERTY RIGHT. MACOM FURTHER DOES NOT WARRANT THE ACCURACY OR COMPLETENESS OF THE INFORMATION, TEXT, GRAPHICS OR OTHER ITEMS CONTAINED WITHIN THESE MATERIALS. MACOM SHALL NOT BE LIABLE FOR ANY SPECIAL, INDIRECT, INCIDENTAL, OR CONSEQUENTIAL DAMAGES, INCLUDING WITHOUT LIMITATION, LOST REVENUES OR LOST PROFITS, WHICH MAY RESULT FROM THE USE OF THESE MATERIALS.

MACOM products are not intended for use in medical, lifesaving or life sustaining applications. MACOM customers using or selling MACOM products for use in such applications do so at their own risk and agree to fully indemnify MACOM for any damages resulting from such improper use or sale.

⁵

M/A-COM Technology Solutions Inc. (MACOM) and its affiliates reserve the right to make changes to the product(s) or information contained herein without notice. Visit www.macom.com for additional data sheets and product information.