

MAFL-011126-DIE

Rev. V2

#### **Features**

- 6 dB Equalizer
- Broadband: 20 GHz
- Low Insertion Loss: <1 dB</li>
- · Broadband Matched
- Wire Bondable Bare Die
- RoHS\* Compliant

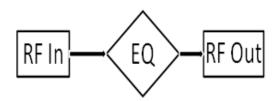
### **Applications**

- Cable Loss Compensation
- Amplifier Gain Slope Compensation

## **Description**

The MAFL-011126 equalizer is broadband matched with excellent power handling. Offering best in class RF performance in a wire bondable die.

#### **Functional Schematic**



## Pin Configuration<sup>2</sup>

Function
RF In
RF Out
Ground

The exposed pad centered on the package bottom must be connected to RF, DC and thermal ground.

## Electrical Specifications: $T_A = 25$ °C, $Z_0 = 50 \Omega$ , $P_{IN} = 0 \text{ dBm}$

Parameter	Test Conditions	Units	Min.	Тур.	Max.
Insertion Loss	0 GHz 20 GHz	dB	_	6.0 0.5	_
Return Loss	0 - 20 GHz	dB	_	20	_

# Ordering Information<sup>1</sup>

Part Number	Package	
MAFL-011126-DIE	Vacuum release gel pack <sup>1</sup>	

<sup>1.</sup> Die quantity varies.

# Absolute Maximum Ratings<sup>3,4</sup>

Parameter	Absolute Maximum		
Input RF Power	1 W		
DC Current	100 mA		
Operating Temperature	-40°C to +85°C		

<sup>3.</sup> Exceeding any one or combination of these limits may cause permanent damage to this device.

MACOM does not recommend sustained operation near these survivability limits.

<sup>\*</sup> Restrictions on Hazardous Substances, compliant to current RoHS EU directive.

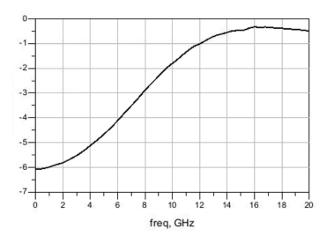


**MAFL-011126-DIE** 

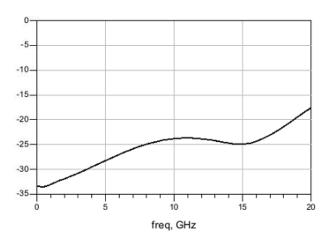
Rev. V2

## **Typical Performance Curves**

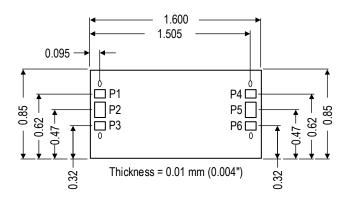
#### **Insertion Loss**



#### Return Loss



# Die Dimensions<sup>5,6,7,8,9,10</sup>



## Bond Pad Dimensions (µm)

Pad #	Size (x)	Size (y)	Description
1,3,4,6 11	70	70	GND
2 <sup>12</sup>	90	150	RF IN
5 <sup>12</sup>	90	150	RF OUT

- 5. All dimensions are shown in mm (+/- 5 µm).
- 6. DIE exterior dimensions are street center to street center.
- 7. Nominal KERF +/-20 µm.
- 8. Bond PAD / Backside metallization: Gold
- 9. DIE thickness: 100 μm (4 mil) +/-10 μm.
- 10. No exposed airbridges.
- 11. Capable of having 1 x 25 μm (1 mil) bond wire placed.
- 12. Capable of having 2 x 25 µm (1 mil) bond wire placed.

## **Handling Procedures**

Please observe the following precautions to avoid damage:

## **Static Sensitivity**

These electronic devices are sensitive to electrostatic discharge (ESD) and can be damaged by static electricity. Proper ESD control techniques should be used when handling these Class 1C devices.

### Wire Bonding

The loop height of the RF bonds should be minimized. Where the die is mounted above the PCB, it is recommended to use Reverse Ball-Stitch-on-Ball bonds (BSOB). If the die is mounted inside a cavity on the board, forward loop bonding may result in a lower loop height. V-shape RF bond with two wires (diameter =  $25 \mu m$ ) along with a ground bond on both sides of the RF, is recommended for optimum RF performance. RF bond wire length to be minimized to reduce the inductance effect.

#### Die Attach

For mounting the die either an electrically conductive epoxy, or an AuSn eutectic preform can be used. If using eutectic, an 80% Au / 20% Sn preform is recommended.

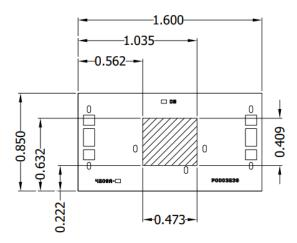


**MAFL-011126-DIE** 

Rev. V2

### **Die Exclusion Area For Pickup Tool**

Keep out area for surface contact type pickup collets



**EXCLUSION AREA FOR PICKUP** 

## MACOM Technology Solutions Inc. ("MACOM"). All rights reserved.

These materials are provided in connection with MACOM's products as a service to its customers and may be used for informational purposes only. Except as provided in its Terms and Conditions of Sale or any separate agreement, MACOM assumes no liability or responsibility whatsoever, including for (i) errors or omissions in these materials; (ii) failure to update these materials; or (iii) conflicts or incompatibilities arising from future changes to specifications and product descriptions, which MACOM may make at any time, without notice. These materials grant no license, express or implied, to any intellectual property rights.

THESE MATERIALS ARE PROVIDED "AS IS" WITH NO WARRANTY OR LIABILITY, EXPRESS OR IMPLIED, RELATING TO SALE AND/OR USE OF MACOM PRODUCTS INCLUDING FITNESS FOR A PARTICULAR PURPOSE, MERCHANTABILITY, INFRINGEMENT OF INTELLECTUAL PROPERTY RIGHT, ACCURACY OR COMPLETENESS, OR SPECIAL, INDIRECT, INCIDENTAL, OR CONSEQUENTIAL DAMAGES WHICH MAY RESULT FROM USE OF THESE MATERIALS.

MACOM products are not intended for use in medical, lifesaving or life sustaining applications. MACOM customers using or selling MACOM products for use in such applications do so at their own risk and agree to fully indemnify MACOM for any damages resulting from such improper use or sale.