

Horizontal Plug-in Diplex Filter 5-204/258-1218MHz

Rev. V2

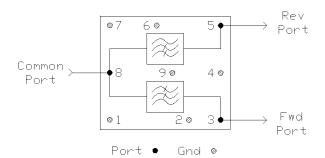
Features

- Plug in Design
- Low Insertion Loss
- · Excellent Cross over Isolation
- Excellent Return loss
- · RoHS compliant
- Lead Free

Description

MACOM's MAFL-011054 is a high performance horizontal plug-in diplex filter designed specifically for the CATV infrastructure market.

Functional Schematic



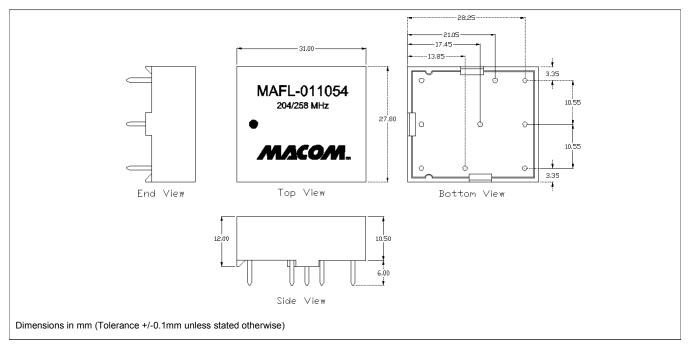
Ordering Information

Part Number	Package
MAFL-011054	200pcs per Box

Pin Configuration

Pin No.	Function	
1,2,4,6,7,9	Ground	
3	Forward Path Port	
5	Reverse Path Port	
8	Common Port	

Outline Drawing



1



Horizontal Plug-in Diplex Filter 5-204/258-1218MHz

Rev. V2

Target Electrical Specifications: T_A = 25°C, Z_0 = 75 Ω

Parameter	Units	Min	Тур	Max
Insertion loss				
5-204 MHz 258-1218 MHz	dB dB	_ _	1.0 1.0	1.2 1.2
Isolation				
5-204 MHz 204-258 MHz 258-600 MHz 600-1002 MHz 1002-1218 MHz	dB dB dB dB dB	48 38 48 45 40	51 41 51 49 45	_ _ _ _
Return loss Common Port				
5-204 MHz 258-750 MHz 750-1218 MHz	dB dB dB	22 22 19	24 24 21	_ _ _
Group Delay				
Forward Path 259.2625 - 262.85 MHz 265.2625 - 268.85 MHz 271.2625 - 274.85 MHz	nSec nSec nSec	_ _ _	10.0 8.0 6.0	_ _ _
Reverse Path 201.0 - 202.5 MHz 202.5 - 204.0 MHz	nSec nSec	_ _ _	8.0 10.0	_

Recommended Maximum Ratings^{1,2}

Parameter	Absolute maximum
RF power	250mW
DC current	30mA
Operating temperature	-40°C to +85°C
Storage temperature	-40°C to +85°C

Exceeding any one or combination of these limits may cause permanent damage to this device.

MACOM does not recommend sustained operation near these survivability limits.

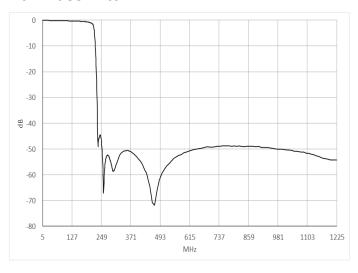


Horizontal Plug-in Diplex Filter 5-204/258-1218MHz

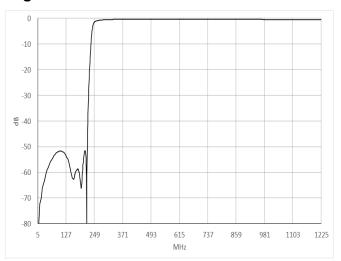
Rev. V2

Typical Performance Curves:

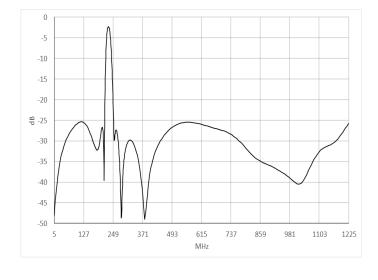
Low Pass Filter



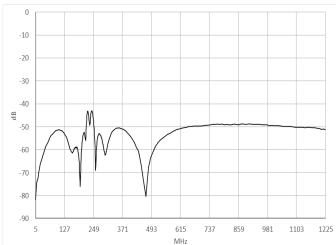
High Pass Filter



Common Port Return Loss



Isolation



MAFL-011054



Horizontal Plug-in Diplex Filter 5-204/258-1218MHz

Rev. V2

M/A-COM Technology Solutions Inc. All rights reserved.

Information in this document is provided in connection with M/A-COM Technology Solutions Inc ("MACOM") products. These materials are provided by MACOM as a service to its customers and may be used for informational purposes only. Except as provided in MACOM's Terms and Conditions of Sale for such products or in any separate agreement related to this document, MACOM assumes no liability whatsoever. MACOM assumes no responsibility for errors or omissions in these materials. MACOM may make changes to specifications and product descriptions at any time, without notice. MACOM makes no commitment to update the information and shall have no responsibility whatsoever for conflicts or incompatibilities arising from future changes to its specifications and product descriptions. No license, express or implied, by estoppels or otherwise, to any intellectual property rights is granted by this document.

THESE MATERIALS ARE PROVIDED "AS IS" WITHOUT WARRANTY OF ANY KIND, EITHER EXPRESS OR IMPLIED, RELATING TO SALE AND/OR USE OF MACOM PRODUCTS INCLUDING LIABILITY OR WARRANTIES RELATING TO FITNESS FOR A PARTICULAR PURPOSE, CONSEQUENTIAL OR INCIDENTAL DAMAGES, MERCHANTABILITY, OR INFRINGEMENT OF ANY PATENT, COPYRIGHT OR OTHER INTELLECTUAL PROPERTY RIGHT. MACOM FURTHER DOES NOT WARRANT THE ACCURACY OR COMPLETENESS OF THE INFORMATION, TEXT, GRAPHICS OR OTHER ITEMS CONTAINED WITHIN THESE MATERIALS. MACOM SHALL NOT BE LIABLE FOR ANY SPECIAL, INDIRECT, INCIDENTAL, OR CONSEQUENTIAL DAMAGES, INCLUDING WITHOUT LIMITATION, LOST REVENUES OR LOST PROFITS, WHICH MAY RESULT FROM THE USE OF THESE MATERIALS.

MACOM products are not intended for use in medical, lifesaving or life sustaining applications. MACOM customers using or selling MACOM products for use in such applications do so at their own risk and agree to fully indemnify MACOM for any damages resulting from such improper use or sale.