MAFL-011050



Horizontal Plug-in Diplex Filter 5 - 65 / 86 - 1218 MHz

Rev. V1

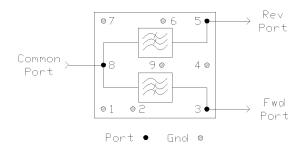
Features

- Plug in Design
- Low Insertion Loss
- · Excellent Cross over Isolation
- Excellent Return loss
- RoHS compliant
- Lead Free

Description

MAFL-011050 is a high performance horizontal plugin diplex filter designed specifically for the CATV infrastructure market.

Functional Schematic



Ordering Information

Part Number	Package
MAFL-011050	200pcs per Box

Pin Configuration

Pin No.	Function		
1,2,4,6,7,9	Ground		
3	Forward Path Port		
5	Reverse Path Port		
8	Common Port		



Horizontal Plug-in Diplex Filter 5 - 65 / 86 - 1218 MHz

Rev. V1

Target Electrical Specifications: $T_A = 25 \,^{\circ}\text{C}$, $Z_0 = 75 \,^{\circ}\text{C}$

Parameter	Units	Min	Тур	Max
Insertion loss Reverse Path 5 - 65 MHz	dB	_	1.0	1.2
Forward Path 86 - 1218 MHz	dB	_	1.0	1.2
Isolation 5 - 65 MHz 65 - 86 MHz 86 - 1002 MHz 1002 - 1218 MHz	dB dB dB dB	48 38 45 40	51 41 51 45	
Return Loss Common Port 5 - 65 MHz 86 - 750 MHz 750 - 1218 MHz	dB dB dB	22 22 19	24 24 21	
Group Delay Reverse Path 62 - 63.5 MHz 63.5 - 65 MHz	nSec nSec		10 17	
Forward Path 112.25 - 116.68 MHz 120.25 - 124.68 MHz	nSec nSec	_ _	17 10	_ _

Recommended Maximum Ratings^{1,2}

Parameter	Absolute maximum
RF power	250mW
DC current	30mA
Operating temperature	-40℃ to +85℃
Storage temperature	-40℃ to +85℃

^{1.} Exceeding any one or combination of these limits may cause permanent damage to this device.

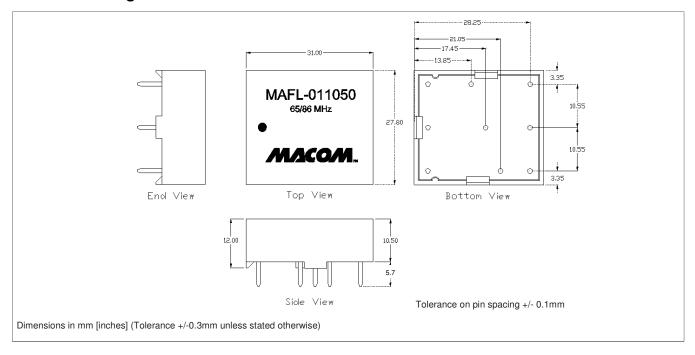
^{2.} MACOM does not recommend sustained operation near these survivability limits.



Horizontal Plug-in Diplex Filter 5 - 65 / 86 - 1218 MHz

Rev. V1

Outline Drawing



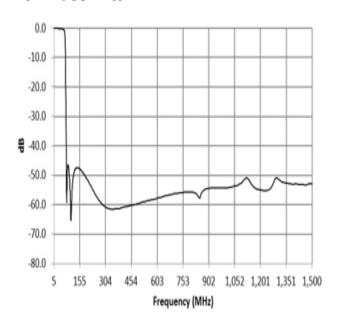


Horizontal Plug-in Diplex Filter 5 - 65 / 86 - 1218 MHz

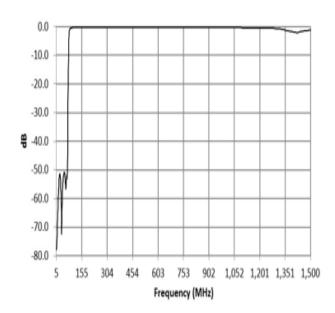
Rev. V1

Typical Performance Curves:

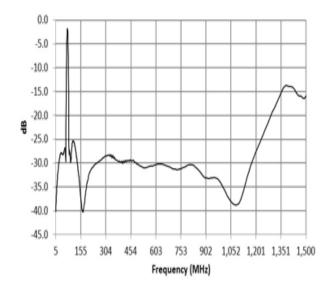
Low Pass Filter



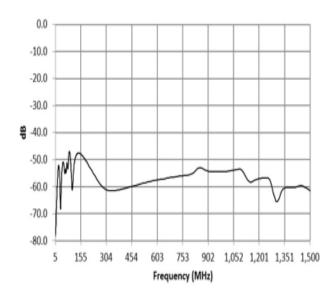
High Pass Filter



Common Port Return Loss



Isolation



MAFL-011050



Horizontal Plug-in Diplex Filter 5 - 65 / 86 - 1218 MHz

Rev. V1

M/A-COM Technology Solutions Inc. All rights reserved.

Information in this document is provided in connection with M/A-COM Technology Solutions Inc ("MACOM") products. These materials are provided by MACOM as a service to its customers and may be used for informational purposes only. Except as provided in MACOM's Terms and Conditions of Sale for such products or in any separate agreement related to this document, MACOM assumes no liability whatsoever. MACOM assumes no responsibility for errors or omissions in these materials. MACOM may make changes to specifications and product descriptions at any time, without notice. MACOM makes no commitment to update the information and shall have no responsibility whatsoever for conflicts or incompatibilities arising from future changes to its specifications and product descriptions. No license, express or implied, by estoppels or otherwise, to any intellectual property rights is granted by this document.

THESE MATERIALS ARE PROVIDED "AS IS" WITHOUT WARRANTY OF ANY KIND, EITHER EXPRESS OR IMPLIED, RELATING TO SALE AND/OR USE OF MACOM PRODUCTS INCLUDING LIABILITY OR WARRANTIES RELATING TO FITNESS FOR A PARTICULAR PURPOSE, CONSEQUENTIAL OR INCIDENTAL DAMAGES, MERCHANTABILITY, OR INFRINGEMENT OF ANY PATENT, COPYRIGHT OR OTHER INTELLECTUAL PROPERTY RIGHT. MACOM FURTHER DOES NOT WARRANT THE ACCURACY OR COMPLETENESS OF THE INFORMATION, TEXT, GRAPHICS OR OTHER ITEMS CONTAINED WITHIN THESE MATERIALS. MACOM SHALL NOT BE LIABLE FOR ANY SPECIAL, INDIRECT, INCIDENTAL, OR CONSEQUENTIAL DAMAGES, INCLUDING WITHOUT LIMITATION, LOST REVENUES OR LOST PROFITS, WHICH MAY RESULT FROM THE USE OF THESE MATERIALS.

MACOM products are not intended for use in medical, lifesaving or life sustaining applications. MACOM customers using or selling MACOM products for use in such applications do so at their own risk and agree to fully indemnify MACOM for any damages resulting from such improper use or sale.