

# CATV Diplex Filter 5 - 42 / 54 - 1100 MHz

Rev. V6

#### **Features**

- 75 Ohm
- SMT unit
- RoHS\* Compliant
- RoHS version of MAFLES0083
- \* Restrictions on Hazardous Substances, European Union Directive 2011/65/EU.

#### **Description**

MAFL-008098-CD0550 is a low cost, non hermetically sealed Diplex Filter unit designed for CATV applications.

### **Pin Configuration**

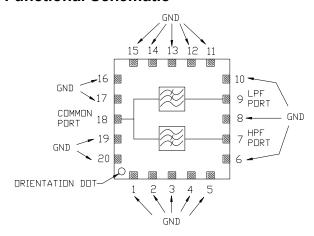
Function	Pin Number
Common Port	18
Low Pass Port	9
High Pass Port	7
Ground	1 - 6, 8, 10-17, 19, 20
Not connected	-

### Electrical Specifications: $T_A = 25$ °C, $Z_0 = 75\Omega$

Parameter	Units	Min	Тур	Max
Insertion Loss				
Low Pass Filter	-ID		٥.	4.0
5 - 42 MHz High Pass Filter	dB	-	0.5	1.2
54 - 1100 MHz	dB	_	0.5	1.1
Insertion Loss Flatness				
5 - 42 MHz	dB	-	-	0.5
Isolation				
High Pass Port to Com-				
mon Port 5 - 42 MHz	dB	45	50	-
Low Pass Port to Common	dB	45	50	_
Port	dB	43	48	-
54 - 900 MHz				
900 - 1100 MHz				
Return Loss				
Common Port				
5 - 42 MHz	dB	18	21	-
54 - 900 MHz	dB	18	21	-
900 - 1100 MHz	dB	17	20	-
Low Pass Port 5 - 42 MHz	dB	18	21	_
High Pass Port	QD.	10	۲۱	_
54 - 900 MHz	dB	18	21	-
900 - 1100 MHz	dB	17	20	-
	1	1	1	



#### **Functional Schematic**



#### **Recommended Maximum Ratings**

Parameter	Value
Storage Temperature	-40°C to +85°C
Operating Temperature	-40°C to +85°C
DC Current	30mA
RF Power	250mW

#### **Additional Specifications**

Group Delay (nSec)	
38.5 - 42 MHz ≤ 20ns	
54 - 57.5 MHz ≤ 20ns	

1



CATV Diplex Filter 5 - 42 / 54 - 1100 MHz

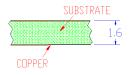
Rev. V6

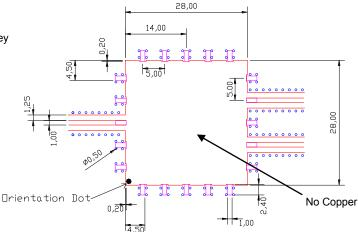
#### **Outline Drawing**

Dimensions in mm

### **Recommended PCB Configuration**

- Track dimension = 1.0mm
- Gap dimension = 1.25mm
- It is not recommended to run tracks under the filter unless they are greater than 1.6mm below the base.
- Ground should be 1.6mm below the base of the filter
- Area directly under the filter should be free from copper
- RF shield should be kept a minimum of 6mm above the filter





Dimensions in mm

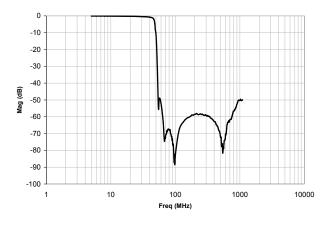


CATV Diplex Filter 5 - 42 / 54 - 1100 MHz

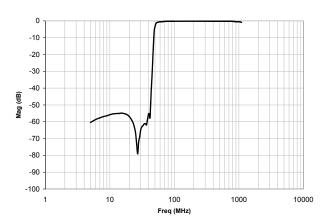
Rev. V6

Typical Performance:  $T_A = 25^{\circ}C$ ,  $Z_0 = 75\Omega$ 

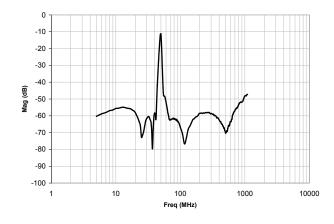
#### Low Pass Filter Insertion Loss



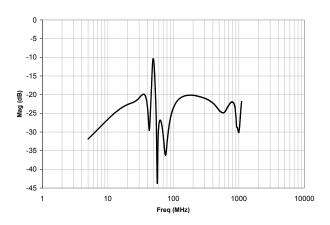
#### **High Pass Filter Insertion Loss**



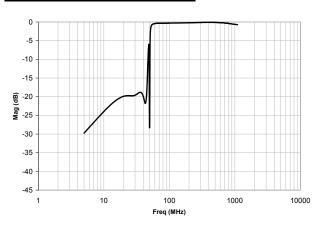
#### Low Side to High Side Isolation



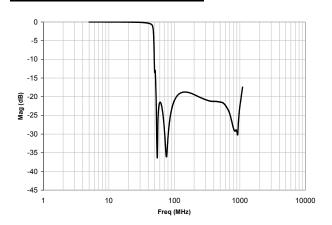
#### **Common Port Return Loss**



#### **Low Pass Port Return Loss**



#### **High Pass Port Return Loss**

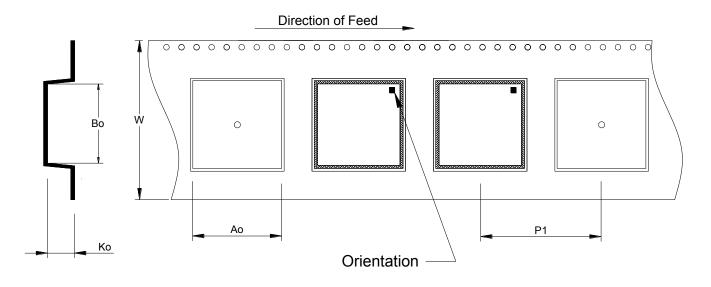




CATV Diplex Filter 5 - 42 / 54 - 1100 MHz

Rev. V6

### **Tape & Reel Information**



Item	Dimension
Ao	32.30mm +/- 0.1mm
Во	32.30mm +/- 0.1mm
Ko	9.80mm +/- 0.1mm
W	56.00mm +/- 0.3mm
P1	40.00mm +/- 0.1mm

### **Ordering Information**

Part Number	Package
MAFL-008098-CD0550	50 Piece Reel
MAFL-008098-CD05TB	Customer Test Board



CATV Diplex Filter 5 - 42 / 54 - 1100 MHz

Rev. V6

#### M/A-COM Technology Solutions Inc. All rights reserved.

Information in this document is provided in connection with M/A-COM Technology Solutions Inc ("MACOM") products. These materials are provided by MACOM as a service to its customers and may be used for informational purposes only. Except as provided in MACOM's Terms and Conditions of Sale for such products or in any separate agreement related to this document, MACOM assumes no liability whatsoever. MACOM assumes no responsibility for errors or omissions in these materials. MACOM may make changes to specifications and product descriptions at any time, without notice. MACOM makes no commitment to update the information and shall have no responsibility whatsoever for conflicts or incompatibilities arising from future changes to its specifications and product descriptions. No license, express or implied, by estoppels or otherwise, to any intellectual property rights is granted by this document.

THESE MATERIALS ARE PROVIDED "AS IS" WITHOUT WARRANTY OF ANY KIND, EITHER EXPRESS OR IMPLIED, RELATING TO SALE AND/OR USE OF MACOM PRODUCTS INCLUDING LIABILITY OR WARRANTIES RELATING TO FITNESS FOR A PARTICULAR PURPOSE, CONSEQUENTIAL OR INCIDENTAL DAMAGES, MERCHANTABILITY, OR INFRINGEMENT OF ANY PATENT, COPYRIGHT OR OTHER INTELLECTUAL PROPERTY RIGHT. MACOM FURTHER DOES NOT WARRANT THE ACCURACY OR COMPLETENESS OF THE INFORMATION, TEXT, GRAPHICS OR OTHER ITEMS CONTAINED WITHIN THESE MATERIALS. MACOM SHALL NOT BE LIABLE FOR ANY SPECIAL, INDIRECT, INCIDENTAL, OR CONSEQUENTIAL DAMAGES, INCLUDING WITHOUT LIMITATION, LOST REVENUES OR LOST PROFITS, WHICH MAY RESULT FROM THE USE OF THESE MATERIALS.

MACOM products are not intended for use in medical, lifesaving or life sustaining applications. MACOM customers using or selling MACOM products for use in such applications do so at their own risk and agree to fully indemnify MACOM for any damages resulting from such improper use or sale.