9 dB Coupler 5 - 1225 MHz

Features

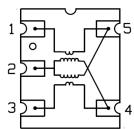
- 9 dB Coupling Ratio
- Surface Mount Package
- Available on Tape & Reel
- High Isolation from 100 700 MHz
- Excellent Temperature Stability
- RoHS Compliant and Pb Free
- 260°C Reflow Compatible

Description

The MACP-011050 is a 9 dB coupler in a surface mount package.

Ideally suited for CATV, Full Duplex and DOCSIS 3.1 applications.

Functional Schematic



Pin Configuration³

Pin #	Function	Pin #	Function
1	Input	4	External 75 Ω
2	Ground	5	Output
3	Coupled		

3. MACOM recommends connecting unused package pins to ground.

Electrical Specifications: Freq. = 5 - 1225 MHz, $T_A = +25^{\circ}C$, $Z_0 = 75 \Omega$, $P_{IN} = 0 \text{ dBm}$

Parameter	Freq. Test Conditions (MHz)	Units	Min.	Тур.	Max.
Coupling Ratio	_	dB	_	9	_
Coupling (Pin 1 - Pin 3)	5 - 1225	dB	8.5	9.0	9.5
Main Line Loss (Pin 1 - Pin 5)	5 - 700 700 - 1225	dB	_	1.4 1.7	1.65 1.90
Isolation (Pin 5 - Pin 3)	5 - 100 100 - 700 700 - 1225	dB	35 40 26	37 42 30	_
Input Return Loss (Pin 1)	5 - 700 700 - 1225	dB	15 15	17 17	_
Output Return Loss (Pin 5)	5 - 700 700 - 1225	dB	20 17	26 22	_
Coupling Return Loss (Pin 3)	5 - 700 700 - 1225	dB	17 15	20 17	_

Ordering Information^{1,2}

Part Number	Package	
MACP-011050	900 piece reel	
MACP-011050-TB	Sample Board	

1. Reference Application Note M513 for reel size information.

2. All sample boards include 5 loose parts.

Absolute Maximum Ratings^{4,5}

Parameter	Absolute Maximum		
Input Power	2 W		
DC Current	500 mA		
Operating Temperature	-40°C to +85°C		

4. Exceeding any one or combination of these limits may cause permanent damage to this device.

5. MACOM does not recommend sustained operation near these survivability limits.

MACOM Technology Solutions Inc. (MACOM) and its affiliates reserve the right to make changes to the product(s) or information contained herein without notice. Visit www.macom.com for additional data sheets and product information.

For further information and support please visit: <u>https://www.macom.com/support</u> Rev. V2



1

9 dB Coupler 5 - 1225 MHz

Rev. V2

MACOM

Typical Performance Curves⁶ Coupling (pin1-3) Mainline Loss (pin1-5) -8.0 0.0 -0.5 -8.5 -1.0 8 -9.0 4 -1.5 -9.5 -2.0 -10.0 -2.5 5 127 249 371 493 615 737 859 981 1,103 1,225 5 127 249 371 493 615 737 859 981 1,103 1,225 Frequency (MHz) Frequency (MHz) Input Return Loss (pin1) **Output Return Loss (pin5)** 0 0 -5 -5 -10 -10 -15 -15 -20 -20 뜅 뜅 -25 -25 -30 -30 -35 -35 -40 -40 -45 -45 981 1,103 1,225 981 5 127 249 371 493 615 737 859 5 127 249 371 493 615 737 859 1,103 1,225 Frequency (MHz) Frequency (MHz) **Coupling Return Loss (pin3)** Isolation (pin3-5) 0 0 -5 -5 -10 -10 -15 -15 -20 -20 뜅 **뜅**-25 -25 -30 -30 -35 -35 -40 -40 -45 -45 -50 5 981 1,103 1,225 127 249 371 859 5 127 249 371 615 981 1,103 1,225 493 615 737 493 737 859 Frequency (MHz) Frequency (MHz)

6. Full temperature plots available on request.

MACOM Technology Solutions Inc. (MACOM) and its affiliates reserve the right to make changes to the product(s) or information contained herein without notice. Visit <u>www.macom.com</u> for additional data sheets and product information.

For further information and support please visit: <u>https://www.macom.com/support</u>

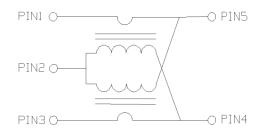
²

9 dB Coupler 5 - 1225 MHz

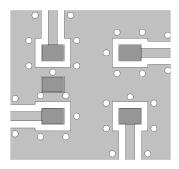


MACOM

Application Schematic

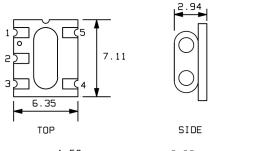


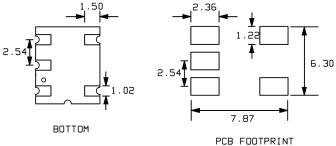
Recommended Board Layout⁷



 Recommended PCB layout shown above uses 1.6 mm FR4, Grounded coplanar wave guide, transmission line width 0.70 mm and gap 0.57 mm.

Outline Drawing^{8,9,10,11}

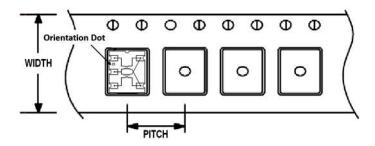




8. Dimensions in mm.

- 9. Tolerance: ±0.2 mm unless otherwise noted.
- 10. Model number and lot code printed on reel.
- 11. Finish: Electroless Nickel Immersion Gold.

Carrier Tape Orientation



Tape & Reel Information

Parameter	Units	Value		
Qty per reel	—	900		
Reel Size	mm	330		
Tape Width	mm	16.0		
Pitch	mm	12.0		
Orientation		F33		
Reference Application Note ANI-019 for orientation				

MACOM Technology Solutions Inc. (MACOM) and its affiliates reserve the right to make changes to the product(s) or information contained herein without notice. Visit <u>www.macom.com</u> for additional data sheets and product information.

For further information and support please visit: <u>https://www.macom.com/support</u>

9 dB Coupler 5 - 1225 MHz



Rev. V2

MACOM Technology Solutions Inc. All rights reserved.

Information in this document is provided in connection with MACOM Technology Solutions Inc ("MACOM") products. These materials are provided by MACOM as a service to its customers and may be used for informational purposes only. Except as provided in MACOM's Terms and Conditions of Sale for such products or in any separate agreement related to this document, MACOM assumes no liability whatsoever. MACOM assumes no responsibility for errors or omissions in these materials. MACOM may make changes to specifications and product descriptions at any time, without notice. MACOM makes no commitment to update the information and shall have no responsibility whatsoever for conflicts or incompatibilities arising from future changes to its specifications and product descriptions. No license, express or implied, by estoppels or otherwise, to any intellectual property rights is granted by this document.

THESE MATERIALS ARE PROVIDED "AS IS" WITHOUT WARRANTY OF ANY KIND, EITHER EXPRESS OR IMPLIED, RELATING TO SALE AND/OR USE OF MACOM PRODUCTS INCLUDING LIABILITY OR WARRANTIES RELATING TO FITNESS FOR A PARTICULAR PURPOSE, CONSEQUENTIAL OR INCIDENTAL DAMAGES, MERCHANTABILITY, OR INFRINGEMENT OF ANY PATENT, COPYRIGHT OR OTHER INTELLECTUAL PROPERTY RIGHT. MACOM FURTHER DOES NOT WARRANT THE ACCURACY OR COMPLETENESS OF THE INFORMATION, TEXT, GRAPHICS OR OTHER ITEMS CONTAINED WITHIN THESE MATERIALS. MACOM SHALL NOT BE LIABLE FOR ANY SPECIAL, INDIRECT, INCIDENTAL, OR CONSEQUENTIAL DAMAGES, INCLUDING WITHOUT LIMITATION, LOST REVENUES OR LOST PROFITS, WHICH MAY RESULT FROM THE USE OF THESE MATERIALS.

MACOM products are not intended for use in medical, lifesaving or life sustaining applications. MACOM customers using or selling MACOM products for use in such applications do so at their own risk and agree to fully indemnify MACOM for any damages resulting from such improper use or sale.

4

MACOM Technology Solutions Inc. (MACOM) and its affiliates reserve the right to make changes to the product(s) or information contained herein without notice. Visit <u>www.macom.com</u> for additional data sheets and product information.