

14dB Coupler 5 - 3250 MHz

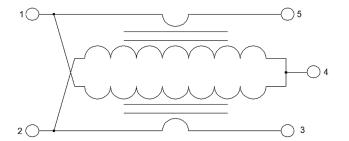
۷1

Features

- Coupling 14 dB Typical
- Surface mount
- Low profile
- 260°C reflow compatible
- Available on Tape & Reel
- Suitable for DOCSIS 3.1
- RoHS compliant and Pb free
- Very wide band of operation
- Available on tape and reel



Functional Schematic



Description

MACP-011031 is a wire wound ferrite based 14dB coupler in a low cost surface mount package. Ideally suited for CATV Broadband applications.

Ordering Information

Part Number	Package
MACP-011031	Tape and Reel
MACP-011031-TB	Sample Board

Pin Configuration

Pin No.	Function		
1	Isolated		
2	Output		
3	Input		
4	Ground		
5	Coupled		



14dB Coupler 5 - 3250 MHz

V1

Electrical Specifications: $P_{in} = 0dBm$, $T_A = 25$ °C, $Z_0 = 75$ Ω

Parameter	Conditions	Units	Min	Тур	Max
Frequency Range		MHz	5	-	3250
Impedance		Ω	-	75	-
Coupling Pin3-5	5 - 3250 MHz	dB	13	14.5	15.6
Main Line Loss	5 - 1500 MHz	dB	-	1.0	1.4
Pin3-2	1500 - 3250 MHz	dB	-	2.0	3.6
Input Return Loss	5 - 1000 MHz	dB	17	21	-
Pin3	1000 - 3250 MHz	dB	10	17	
Output Return Loss	5 - 1000 MHz	dB	17	26	-
Pin2	1000 - 3250 MHz	dB	11	15	
Coupling Return Loss	5 - 1000 MHz	dB	15	21	-
Pin5	1000 - 3250 MHz	dB	7	14	
Isolation	5 - 1000 MHz	dB	27	36	-
Pin3-1	1000 - 3250 MHz	dB	15	22	

Recommended Maximum Ratings

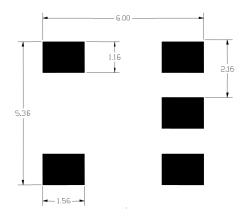
Parameter	Units	Min	Max
Input Power	mW	1	500
DC Current	mA	-	500
Operating Temperature Range	°C	-40	+85

Temperature data available on request

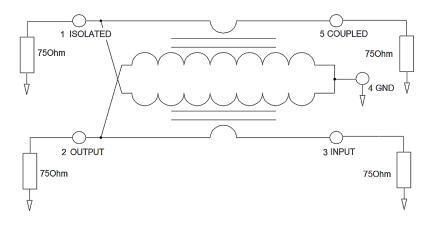


14dB Coupler 5 - 3250 MHz V1

PCB Layout



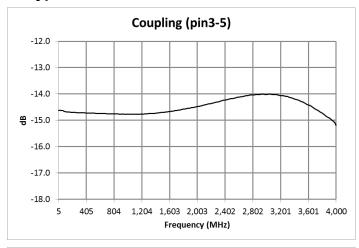
Application Schematic

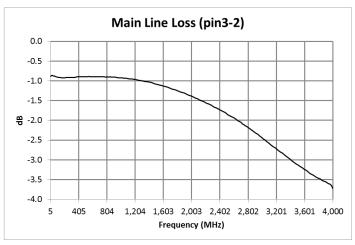


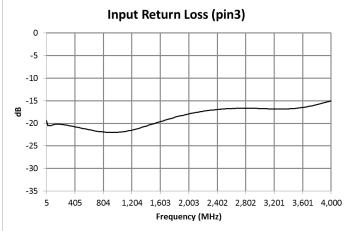


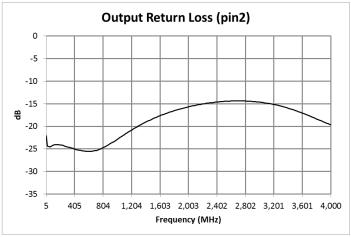
14dB Coupler 5 - 3250 MHz V1

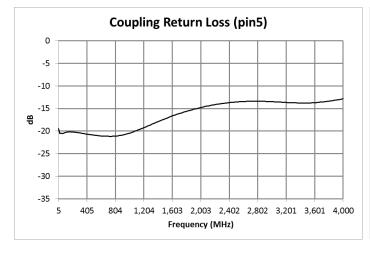
Typical Performance Curves

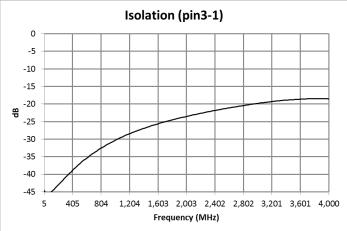










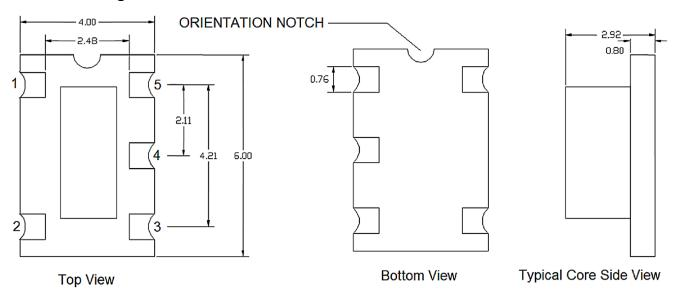


Electrical Specifications: $P_{in} = 0 dBm$, $T_A = 25$ °C, $Z_0 = 75 \Omega$



14dB Coupler 5 - 3250 MHz V1

Outline drawing

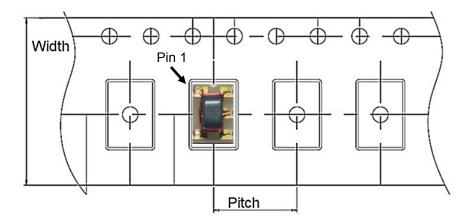


- 1. Dimensions in mm.
- 2. Tolerance: ±0.2mm unless otherwise noted.
- Model number and lot code printed on reel.
- 4. Finish: Electroless Nickel Immersion Gold.

Tape & Reel Information

Parameter	Units	Value		
Qty per reel	-	2000		
Reel size	mm	330		
Tape width	mm	16.0		
Pitch	mm	8.0		
Orientation	-	F45		
Reference Application Note ANI-019 for orientation				

Carrier Tape Orientation



MACP-011031



14dB Coupler 5 - 3250 MHz V1

M/A-COM Technology Solutions Inc. All rights reserved.

Information in this document is provided in connection with M/A-COM Technology Solutions Inc ("MACOM") products. These materials are provided by MACOM as a service to its customers and may be used for informational purposes only. Except as provided in MACOM's Terms and Conditions of Sale for such products or in any separate agreement related to this document, MACOM assumes no liability whatsoever. MACOM assumes no responsibility for errors or omissions in these materials. MACOM may make changes to specifications and product descriptions at any time, without notice. MACOM makes no commitment to update the information and shall have no responsibility whatsoever for conflicts or incompatibilities arising from future changes to its specifications and product descriptions. No license, express or implied, by estoppels or otherwise, to any intellectual property rights is granted by this document.

THESE MATERIALS ARE PROVIDED "AS IS" WITHOUT WARRANTY OF ANY KIND, EITHER EXPRESS OR IMPLIED, RELATING TO SALE AND/OR USE OF MACOM PRODUCTS INCLUDING LIABILITY OR WARRANTIES RELATING TO FITNESS FOR A PARTICULAR PURPOSE, CONSEQUENTIAL OR INCIDENTAL DAMAGES, MERCHANTABILITY, OR INFRINGEMENT OF ANY PATENT, COPYRIGHT OR OTHER INTELLECTUAL PROPERTY RIGHT. MACOM FURTHER DOES NOT WARRANT THE ACCURACY OR COMPLETENESS OF THE INFORMATION, TEXT, GRAPHICS OR OTHER ITEMS CONTAINED WITHIN THESE MATERIALS. MACOM SHALL NOT BE LIABLE FOR ANY SPECIAL, INDIRECT, INCIDENTAL, OR CONSEQUENTIAL DAMAGES, INCLUDING WITHOUT LIMITATION, LOST REVENUES OR LOST PROFITS, WHICH MAY RESULT FROM THE USE OF THESE MATERIALS.

MACOM products are not intended for use in medical, lifesaving or life sustaining applications. MACOM customers using or selling MACOM products for use in such applications do so at their own risk and agree to fully indemnify MACOM for any damages resulting from such improper use or sale.