

Coupler, 18dB Coupler 5 to 1200 MHz

Rev. V1

Features

- 18dB Impedance ratio
- **Excellent Insertion Loss**
- Surface mount
- Available on tape and reel
- 260°C reflow compatible
- RoHS* compliant and lead free
- **Excellent temperature stability**
- Can be used in both 50Ω and 75Ω systems

Description

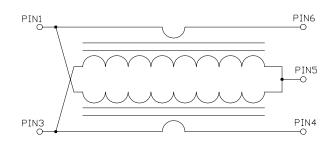
M/A-Com Technology Solutions MACP-010249-CI08A0 is a 18 dB Coupler in a low cost, surface mount package. Ideally suited for broadband CATV applications.



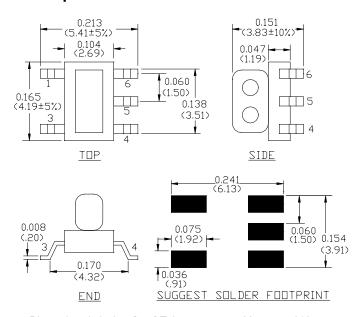
Pin Configuration

Pin no.	Function		
1	Output		
3	Isolated port (Z ₀ termination)		
4	Coupling		
5	Ground		
6	Input		

Schematic



Component Dimensions



Dimensions in inches [mm] Tolerance: .xx ± .02, .xxx ± .010, unless otherwise stated

- North America Tel: 800.366.2266 Europe Tel: +353.21.244.6400
- India Tel: +91.80.43537383
- China Tel: +86.21.2407.1588

Visit www.macomtech.com for additional data sheets and product information.

^{*} Restrictions on Hazardous Substances, European Union Directive 2002/95/EC.



Coupler, 18dB Coupler 5 to 1200 MHz

Rev. V1

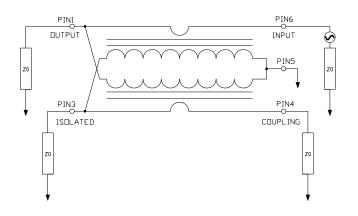
Electrical Specifications: $T_A = 25$ °C, 0dBm, $Z_0 = 75\Omega$, $P_{in} = 0$ dBm

Parameter	Frequency	Units	Min	Тур	Max
Coupling (Pin 6 to Pin 4)	5 - 1200MHz	dB	-	18	±1.0
Main Line Loss (Pin 6 to Pin 1)	5 - 1200MHz	dB	-	0.6	0.9
Input Return Loss (Pin6)	5 - 1200MHz	dB	18	34	-
Output Return Loss (Pin1)	5 - 1200MHz	dB	18	33	-
Coupling Return Loss (Pin4)	5 - 1200MHz	dB	18	28	-
Isolation Return Loss (Pin3)	5 - 1200MHz	dB	18	34	-
Isolation (Pin6 - Pin3)	5 - 50MHz 50 - 1200MHz	dB dB	35 24	42 32	-

Recommended Maximum Ratings

Parameter	Value		
Input power	At least 250mW		
DC current (tested at 5V)	At least 30mA		
Operating Temperature	-40°C to +85°C		
Storage Temperature	-55°C to +100°C		

Application Circuit



[•] India Tel: +91.80.43537383

[•] China Tel: +86.21.2407.1588

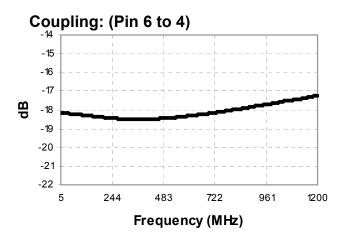
Visit www.macomtech.com for additional data sheets and product information.

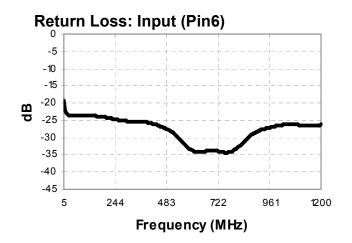


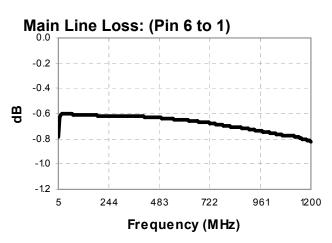
Coupler, 18dB Coupler 5 to 1200 MHz

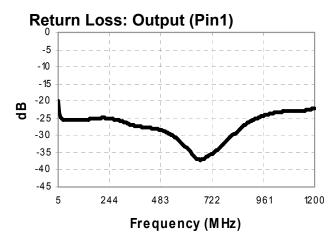
Rev. V1

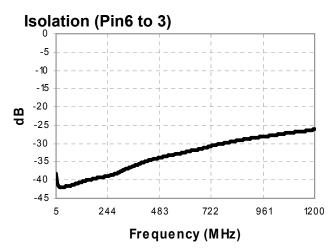
Typical Performance Curves: T_A = 25°C, 0dBm, Z_0 = 75 Ω , P_{in} = 0dBm

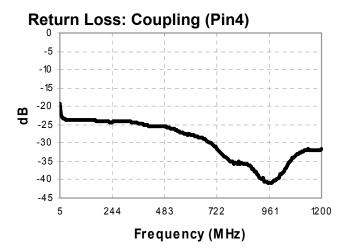












3

ADVANCED: Data Sheets contain information regarding a product M/A-COM Technology Solutions is considering for development. Performance is based on target specifications, simulated results, and/or prototype measurements. Commitment to develop is not guaranteed. PRELIMINARY: Data Sheets contain information regarding a product M/A-COM Technology Solutions has under development. Performance is based on engineering tests. Specifications are typical. Mechanical outline has been fixed. Engineering samples and/or test data may be available. Commitment to produce in volume is not guaranteed.

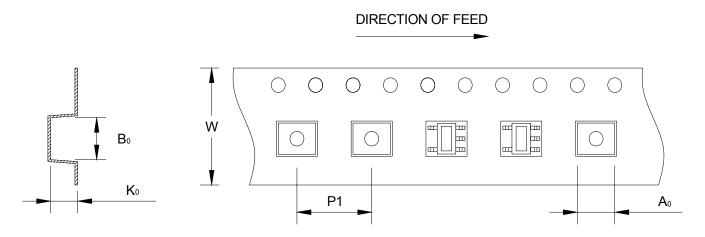
- North America Tel: 800.366.2266 Europe Tel: +353.21.244.6400
- India Tel: +91.80.43537383
- China Tel: +86.21.2407.1588



Coupler, 18dB Coupler 5 to 1200 MHz

Rev. V1

Tape & Reel Information



Item	Dimension		
Ao	6.1mm +/- 0.1mm		
Во	4.6mm +/- 0.1mm		
Ko	4.0mm +/- 0.1mm		
W	12.0mm +/- 0.3mm		
P1	8.00mm +/- 0.1mm		

Ordering Information

Part number	Description
MACP-010249-CI08A0	2000 piece reel
MACP-010249-CI08TB	Customer Test Board

• India Tel: +91.80.43537383 Visit www.macomtech.com for additional data sheets and product information.

• China Tel: +86.21.2407.1588