

Rev. V1

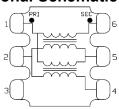
#### **Features**

- Wide Bandwidth
- Suitable for multiple wideband applications
- Excellent RF Performance & Temperature Stability
- · Surface Mount Package
- Available on Tape and Reel
- RoHS\* Compliant and Lead Free
- 260°C Reflow Compatible

#### **Description**

The MABA-011100 is a 1:2 balun transformer in a surface mount package. Ideally suited multiple wide band applications.

#### **Functional Schematic**



### Pin Configuration<sup>1</sup>

Pin#	Function		
1	Primary Dot (Input)		
2	Primary (Ground)		
3	Not used		
4	Secondary		
5	Ground		
6	Secondary Dot		

 MACOM recommends connecting unused package pins to ground.

### Electrical Specifications: Freq. = 20 - 4000 MHz, $T_A = +25$ °C, $Z_0 = 50 \Omega$ , $P_{IN} = 0 \text{ dBm}$

Parameter	Conditions	Units	Min	Тур	Max
Impedance Ratio	_	ratio	_	1:2	_
Balanced Insertion Loss	20 - 4000 MHz	dB	_	1.5	2.0
Amplitude Balance	20 - 4000 MHz	dB	_	0.5	±2.0
Phase Balance	20 - 4000 MHz	o	_	7.0	±15
Input Return Loss (Pin 1)			7 12	10 15	_
Output Return Loss (Pin 4-6)	20 - 4000 MHz	dB	11	14	_

# Ordering Information<sup>2,3</sup>

Part Number	Description
MABA-011100	2000 piece reel
MABA-011100-TB	Customer test board

- 2. Reference Application Note M513 for reel size information.
- 3. All sample boards include 5 loose parts.

# Absolute Maximum Ratings<sup>4,5</sup>

Parameter	Absolute Maximum
Input RF Power <sup>6</sup>	1 W
DC Current	1 A
Operating Temperature	-55°C to +85°C

- 4. Exceeding any one or combination of these limits may cause permanent damage to this device.
- MACOM does not recommend sustained operation near these survivability limits.
- 6. Specified at +25C only, measured at 2GHz

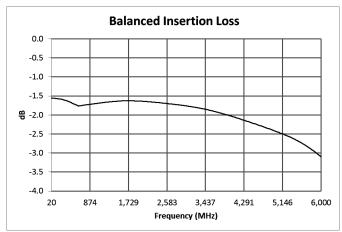
MACOM Technology Solutions Inc. (MACOM) and its affiliates reserve the right to make changes to the product(s) or information contained herein without notice.

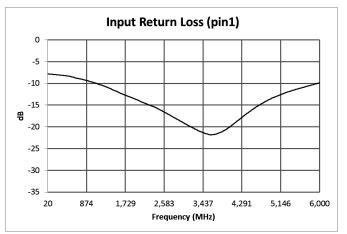
Visit <a href="https://www.macom.com">www.macom.com</a> for additional data sheets and product information.

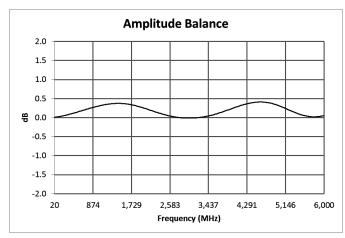


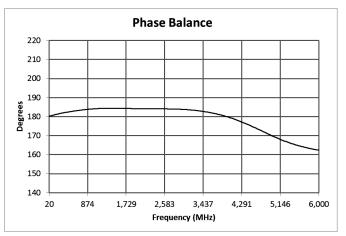
Rev. V1

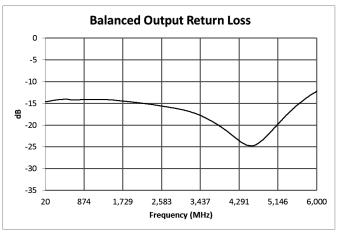
# **Typical Performance Curves<sup>6</sup>**









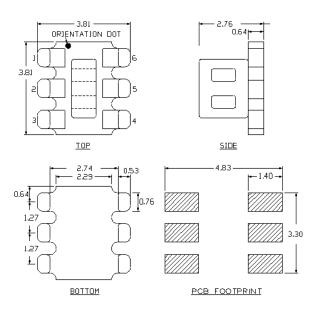


6. Temperature plots available on request.



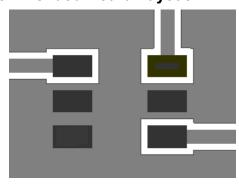
Rev. V1

## Outline Drawing<sup>7,8,9,10</sup>



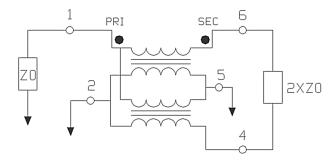
- 7. Dimensions in mm.
- 8. Tolerance: ±0.2 mm unless otherwise noted.
- 9. Model number and lot code are printed on the reel.
- 10. Plating finish: ENIG.

# Recommended Board Layout 11,12



- Recommended PCB layout shown above uses Roger RO4350B substrate, thickness 0.254 mm.
- 12. Grounded coplanar wave guide trace, width 0.48 mm and Gap 0.25 mm.

### **Application Schematic**



# Tape & Reel Information<sup>13</sup>

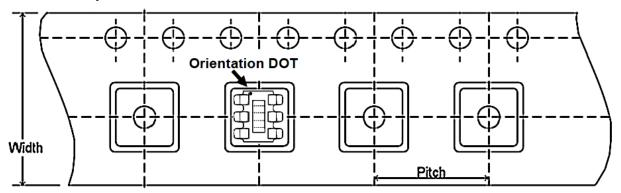
Parameter	Units	Value
Qty per Reel	-	2000
Reel Size	mm	330
Tape Width	mm	12.00
Pitch	mm	8.00
Orientation	-	F33

13. Reference Application Note ANI-019 for orientation.



Rev. V1

#### **Carrier Tape Orientation**



#### MACOM Technology Solutions Inc. All rights reserved.

Information in this document is provided in connection with MACOM Technology Solutions Inc ("MACOM") products. These materials are provided by MACOM as a service to its customers and may be used for informational purposes only. Except as provided in MACOM's Terms and Conditions of Sale for such products or in any separate agreement related to this document, MACOM assumes no liability whatsoever. MACOM assumes no responsibility for errors or omissions in these materials. MACOM may make changes to specifications and product descriptions at any time, without notice. MACOM makes no commitment to update the information and shall have no responsibility whatsoever for conflicts or incompatibilities arising from future changes to its specifications and product descriptions. No license, express or implied, by estoppels or otherwise, to any intellectual property rights is granted by this document.

THESE MATERIALS ARE PROVIDED "AS IS" WITHOUT WARRANTY OF ANY KIND, EITHER EXPRESS OR IMPLIED, RELATING TO SALE AND/OR USE OF MACOM PRODUCTS INCLUDING LIABILITY OR WARRANTIES RELATING TO FITNESS FOR A PARTICULAR PURPOSE, CONSEQUENTIAL OR INCIDENTAL DAMAGES, MERCHANTABILITY, OR INFRINGEMENT OF ANY PATENT, COPYRIGHT OR OTHER INTELLECTUAL PROPERTY RIGHT. MACOM FURTHER DOES NOT WARRANT THE ACCURACY OR COMPLETENESS OF THE INFORMATION, TEXT, GRAPHICS OR OTHER ITEMS CONTAINED WITHIN THESE MATERIALS. MACOM SHALL NOT BE LIABLE FOR ANY SPECIAL, INDIRECT, INCIDENTAL, OR CONSEQUENTIAL DAMAGES, INCLUDING WITHOUT LIMITATION, LOST REVENUES OR LOST PROFITS, WHICH MAY RESULT FROM THE USE OF THESE MATERIALS.

MACOM products are not intended for use in medical, lifesaving or life sustaining applications. MACOM customers using or selling MACOM products for use in such applications do so at their own risk and agree to fully indemnify MACOM for any damages resulting from such improper use or sale.