

1:1 Transformer Balun

5 - 1225 MHz

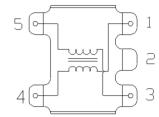
Rev. V2

Features

- 1:1 Impedance Ratio
- Surface Mount Package
- Available on Tape & Reel
- 260°C Reflow Compatible
- · RoHS Compliant and Pb Free
- Excellent Temperature Stability
- Can be used on 50 Ω and 75 Ω Systems
- Suitable for all CATV, Broadband and FTTx Applications

Functional Schematic





Pin Configuration

Pin #	Function	
1	Secondary Dot (Output 1)	
2	Not Connected	
3	Secondary (Output 2)	
4	Primary (Ground)	
5	Primary Dot (Input)	

Electrical Specifications: Freq. = 5 - 1225 MHz, T_A = 25°C, Z_0 = 75 Ω , P_{IN} = 0 dBm

Parameter	Test Conditions (MHz)	Units	Min.	Тур.	Max.
Impedance Ratio	-	Ratio	_	1:1	_
Insertion Loss (Pin5 - Pin1)	5 - 45 45 - 100 100 - 600 600 - 1000 1000 - 1225		_	1.0 0.9 0.9 1.0 1.0	1.2 1.1 1.2 1.3 1.4
Insertion Loss (Pin5 - Pin3)	5 - 45 45 - 100 100 - 600 600 - 1000 1000 - 1225		_	0.15 -0.2 0.15 0.18 0.30	0.1 0.2 0.2 0.5 0.7
Amplitude Balance	5 - 45 45 - 600 600 - 1000 1000 - 1225	dB	_	1.1 1.0 0.9 0.6	±1.6 ±1.4 ±1.5 ±1.5
Phase Balance	5 - 45 45 - 600 600 - 1000 1000 - 1225		_	2 2 4 4	±7 ±4 ±10 ±10
Input Return Loss (Pin5)	5 - 45 45 - 600 600 - 1000 1000 - 1225	dB	20 20 20 18	31 30 24 21	_

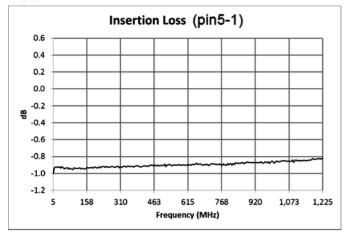


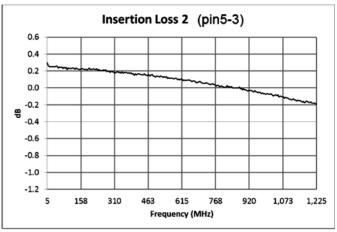
1:1 Transformer Balun

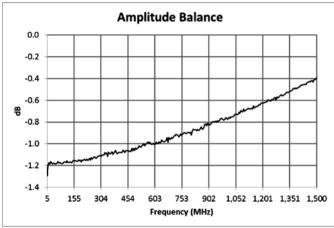
5 - 1225 MHz

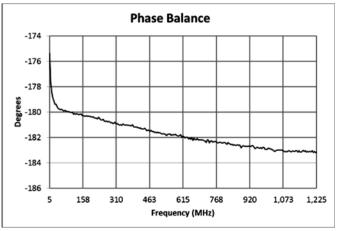
Rev. V2

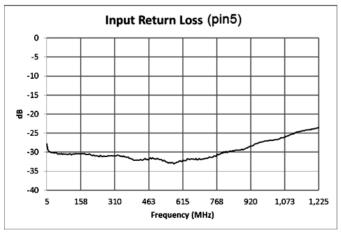
Typical Performance Curves¹











1. Full temperature plots available on request.



Rev. V2

1:1 Transformer Balun

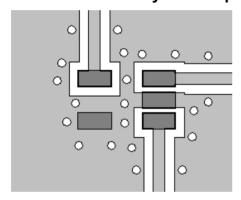
5 - 1225 MHz

Absolute Maximum Ratings^{2,3}

Parameter	Absolute Maximum
Input RF Power	1 W
DC Current	1 A
Operating Temperature	-40°C to +85°C

- Exceeding any one or combination of these limits may cause permanent damage to this device.
- MACOM does not recommend sustained operation near these survivability limits.

Recommended Board Layout/Footprint^{4,5}

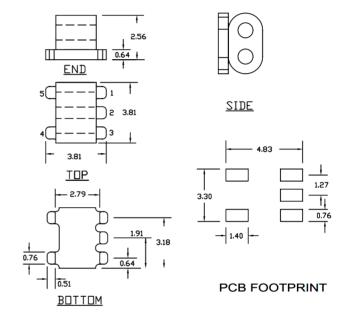


- 4. Recommended PCB layout shown above uses 1.6 mm FR4.
- Grounded coplanar wave guide, transmission line width 0.70 mm and gap 0.57 mm.

Ordering Information

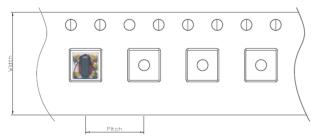
Part Number	Description	
MABA-011094	2000 piece reel	
MABA-011094-TB	customer test board	

Outline Drawing^{6,7,8,9}



- 6. Dimensions in mm
- 7. Tolerance: ±0.2 mm unless otherwise noted
- 8. Model number and lot code are printed on the reel
- 9. Plating finish: ENIG

Carrier Tape Orientation



Tape & Reel Information

Parameter	Units	Value
Qty per reel	-	2000
Reel Size	mm	330
Tape Width	mm	12.00
Pitch	mm	8.00
Orientation	-	F31
	mm -	

Reference Application Note ANI-019 for orientation

MABA-011094



1:1 Transformer Balun

5 - 1225 MHz Rev. V2

MACOM Technology Solutions Inc. All rights reserved.

Information in this document is provided in connection with MACOM Technology Solutions Inc ("MACOM") products. These materials are provided by MACOM as a service to its customers and may be used for informational purposes only. Except as provided in MACOM's Terms and Conditions of Sale for such products or in any separate agreement related to this document, MACOM assumes no liability whatsoever. MACOM assumes no responsibility for errors or omissions in these materials. MACOM may make changes to specifications and product descriptions at any time, without notice. MACOM makes no commitment to update the information and shall have no responsibility whatsoever for conflicts or incompatibilities arising from future changes to its specifications and product descriptions. No license, express or implied, by estoppels or otherwise, to any intellectual property rights is granted by this document.

THESE MATERIALS ARE PROVIDED "AS IS" WITHOUT WARRANTY OF ANY KIND, EITHER EXPRESS OR IMPLIED, RELATING TO SALE AND/OR USE OF MACOM PRODUCTS INCLUDING LIABILITY OR WARRANTIES RELATING TO FITNESS FOR A PARTICULAR PURPOSE, CONSEQUENTIAL OR INCIDENTAL DAMAGES, MERCHANTABILITY, OR INFRINGEMENT OF ANY PATENT, COPYRIGHT OR OTHER INTELLECTUAL PROPERTY RIGHT. MACOM FURTHER DOES NOT WARRANT THE ACCURACY OR COMPLETENESS OF THE INFORMATION, TEXT, GRAPHICS OR OTHER ITEMS CONTAINED WITHIN THESE MATERIALS. MACOM SHALL NOT BE LIABLE FOR ANY SPECIAL, INDIRECT, INCIDENTAL, OR CONSEQUENTIAL DAMAGES, INCLUDING WITHOUT LIMITATION, LOST REVENUES OR LOST PROFITS, WHICH MAY RESULT FROM THE USE OF THESE MATERIALS.

MACOM products are not intended for use in medical, lifesaving or life sustaining applications. MACOM customers using or selling MACOM products for use in such applications do so at their own risk and agree to fully indemnify MACOM for any damages resulting from such improper use or sale.