MABA-010400-CT18A0



1:1 Transmission Line Transformer 40 - 200 MHz

Rev. V2

Features

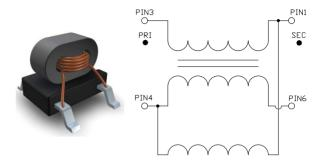
- 1:1 Impedance Ratio
- Surface Mount Package
- Excellent Temperature Stability
- Can Be Used on 50 Ω & 75 Ω Systems
- Suitable for all CATV, Broadband and FTTx Applications
- · RoHS Compliant & Lead Free
- 260°C Reflow Compatible
- Available on Tape & Reel

Description

The MABA-010400-CT18A0 is a 1:1 transmission line transformer in a surface mount package.

Ideally suited for all CATV Broadband and FTTx applications.

Functional Schematic



Pin Configuration

Pin #	Function	
1	Secondary Dot (output 1)	
2,5	Not Connected	
3	Primary Dot (Input)	
4	Primary (Ground)	
6	Secondary (Output 2)	

Electrical Specifications: Freq. = 40 - 200 MHz, T_A = 25°C, Z_0 = 75 Ω , P_{IN} = 0 dBm

Parameter	Frequency (MHz)	Units	Min.	Тур.	Max.
Impedance Ratio	_	dB	_	1:1	_
Insertion Loss 1: (Pin 3-1)	40 - 120 120 - 200 dB		_	0.4 0.5	0.5 0.6
Insertion Loss 1: (Pin 3-6)	40 - 200 dB		_	0.4	0.5
Amplitude Balance	40 - 200	dB	_	0.1	±0.2
Phase Balance	40 - 200		_	0.5	±2.0
Input Return Loss (Pin 3)	40 - 200	dB	20	23	_

Ordering Information

Part number	Description
MABA-010400-CT18A0	2000 piece reel
MABA-010400-CT18TB	customer evaluation board

Recommended Maximum Ratings

Parameter	Value
Input Power	250 mW
DC Current	200 mA
Operating Temperature	-40°C to +85°C
Storage Temperature	-55°C to +125°C

MACOM Technology Solutions Inc. (MACOM) and its affiliates reserve the right to make changes to the product(s) or information contained herein without notice.

Visit www.macom.com for additional data sheets and product information.

MABA-010400-CT18A0



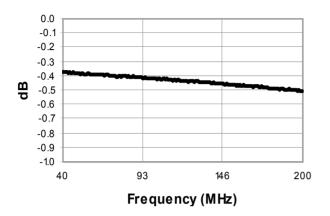
Rev. V2

1:1 Transmission Line Transformer

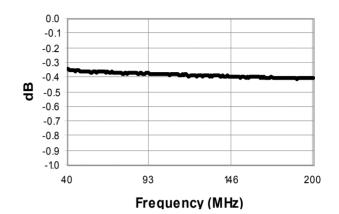
40 - 200 MHz

Typical Performance Curves: $T_A = 25$ °C, $Z_0 = 75 \Omega$, $P_{IN} = 0 \text{ dBm}$

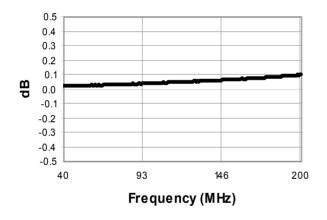
Insertion Loss 1: (Pin 3 to 1)



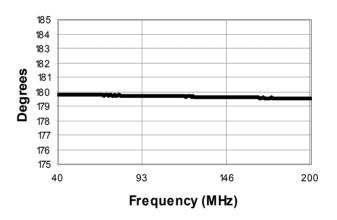
Insertion Loss 2: (Pin 3 to 6)



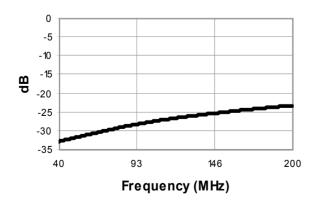
Amplitude Balance



Phase Balance



Return Loss: Input (Pin 3)



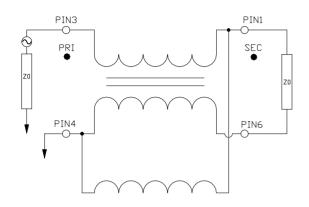


1:1 Transmission Line Transformer

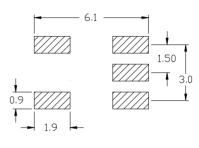
40 - 200 MHz

Rev. V2

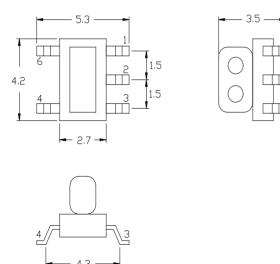
Application Circuit



PCB Layout



Outline Drawing



Tape & Reel Information

Parameter	Units	Value		
Qty per reel	-	2000		
Reel Size	mm	330		
Tape Width	mm	12.0		
Pitch	mm	8.0		
Ao	mm	5.6		
Во	mm	4.5		
Ko	mm	4.0		
Orientation	-	F26		
Reference Application Note ANI-019 for orientation				

- 1. Dimensions in mm.
- 2. Tolerance: ±0.2 mm unless otherwise noted.
- 3. Model number and lot code printed on reel.
- 4. Pin material CuSn6.

MABA-010400-CT18A0



1:1 Transmission Line Transformer

40 - 200 MHz

Rev. V2

MACOM Technology Solutions Inc. All rights reserved.

Information in this document is provided in connection with MACOM Technology Solutions Inc ("MACOM") products. These materials are provided by MACOM as a service to its customers and may be used for informational purposes only. Except as provided in MACOM's Terms and Conditions of Sale for such products or in any separate agreement related to this document, MACOM assumes no liability whatsoever. MACOM assumes no responsibility for errors or omissions in these materials. MACOM may make changes to specifications and product descriptions at any time, without notice. MACOM makes no commitment to update the information and shall have no responsibility whatsoever for conflicts or incompatibilities arising from future changes to its specifications and product descriptions. No license, express or implied, by estoppels or otherwise, to any intellectual property rights is granted by this document.

THESE MATERIALS ARE PROVIDED "AS IS" WITHOUT WARRANTY OF ANY KIND, EITHER EXPRESS OR IMPLIED, RELATING TO SALE AND/OR USE OF MACOM PRODUCTS INCLUDING LIABILITY OR WARRANTIES RELATING TO FITNESS FOR A PARTICULAR PURPOSE, CONSEQUENTIAL OR INCIDENTAL DAMAGES, MERCHANTABILITY, OR INFRINGEMENT OF ANY PATENT, COPYRIGHT OR OTHER INTELLECTUAL PROPERTY RIGHT. MACOM FURTHER DOES NOT WARRANT THE ACCURACY OR COMPLETENESS OF THE INFORMATION, TEXT, GRAPHICS OR OTHER ITEMS CONTAINED WITHIN THESE MATERIALS. MACOM SHALL NOT BE LIABLE FOR ANY SPECIAL, INDIRECT, INCIDENTAL, OR CONSEQUENTIAL DAMAGES, INCLUDING WITHOUT LIMITATION, LOST REVENUES OR LOST PROFITS, WHICH MAY RESULT FROM THE USE OF THESE MATERIALS.

MACOM products are not intended for use in medical, lifesaving or life sustaining applications. MACOM customers using or selling MACOM products for use in such applications do so at their own risk and agree to fully indemnify MACOM for any damages resulting from such improper use or sale.

4