Transformer, 4:1 Flux Coupled Balun Transformer 1 to 650 MHz

Features

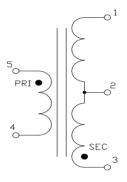
- Surface mount
- 4:1 Impedance ratio
- Can be used in both 50Ω and 75Ω systems
- RoHS* compliant and lead-free
- RoHS version of the MABAES0031
- Available on tape and reel.

Description

MABA-009298-CT48A0 is a 4:1 RF flux coupled step up transformer in a low cost, surface mount package. Ideally suited for high volume CATV/ Broadband applications.



Schematic



Ordering information

Part number	Description		
MABA-009298-CT48A0	2000 piece reel		
MABA-009298-CT48TB	Customer Test Board		

Note: Reference Application Note M513 for reel size information.

Pin configuration

Pin No.	Function	
1	Secondary (output 2)	
2	Centre Tap (ground)	
3	Secondary Dot (output 1)	
4	Primary (Input)	
5	Primary Dot (Ground)	

* Restrictions on Hazardous Substances, European Union Directive 2011/65/EU.

M/A-COM Technology Solutions Inc. (MACOM) and its affiliates reserve the right to make changes to the product(s) or information contained herein without notice. Visit <u>www.macom.com</u> for additional data sheets and product information.

МЛСОМ

Rev. V2



Transformer, 4:1 Flux Coupled Balun Transformer 1 to 650 MHz

Rev. V2

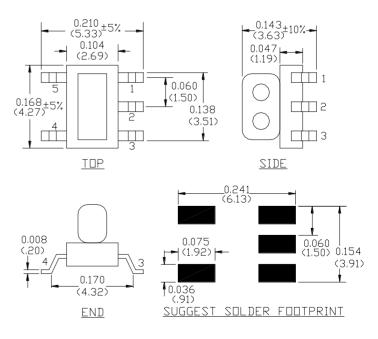
Electrical Specifications: $T_A = 25^{\circ}C$, $Z_0 = 50\Omega$

Parameter	Test Conditions	Units	Min	Тур	Max
Insertion Loss 1 (pin4 - pin3)	1 - 10 MHz 10 - 250 MHz 250 - 520 MHz 520 - 650 MHz	dB		1.43 1.12 1.49 2.23	3.6 1.6 2.5 3.9
Insertion Loss 2 (pin4 - pin1)	1 - 10 MHz 10 - 250 MHz 250 - 450 MHz 450 - 650 MHz	dB		1.44 1.14 1.55 2.43	3.6 1.6 2.5 3.9
Input Return Loss	1 - 10 MHz 10 - 170 MHz 170 - 320 MHz 320 - 650 MHz	dB	5 14 10 4	14.6 18.8 14.1 8.4	
Amplitude Unbalance (Nominal 0dB)	1 - 300 MHz 300 - 650 MHz	dB		0.03 0.24	±0.2 ±0.8
Phase Unbalance (Nominal 180°)	1 - 100 MHz 100 - 400 MHz 400 - 600 MHz 600 - 650 MHz	o	_	0.34 1.25 0.79 2.91	±2 ±5 ±15 ±20

Absolute maximum ratings

Parameter	Absolute maximum		
Max input power	250 mW		
DC current	200 mA		
Operating Temperature	-40°C to +85°C		
Storage Temperature	-40°C to +85°C		

Case style: SM-138



Dimensions in inches [mm] Tolerance: .xx \pm .02, .xxx \pm .010, Unless otherwise stated

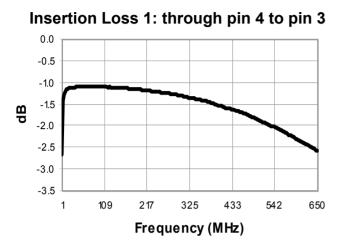
M/A-COM Technology Solutions Inc. (MACOM) and its affiliates reserve the right to make changes to the product(s) or information contained herein without notice. Visit www.macom.com for additional data sheets and product information.

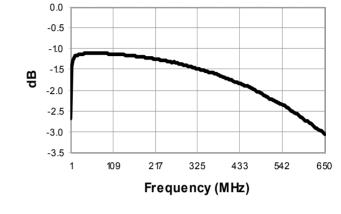




Rev. V2

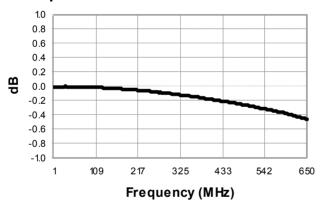
Typical Performance Curves: $T_A = 25^{\circ}C$, $Z_0 = 50\Omega$



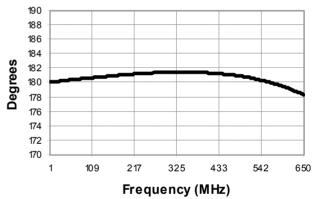


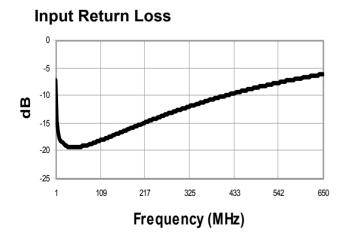
Insertion Loss 2: coupled pin 4 to pin 1

Amplitude Balance









3

M/A-COM Technology Solutions Inc. (MACOM) and its affiliates reserve the right to make changes to the product(s) or information contained herein without notice. Visit www.macom.com for additional data sheets and product information.



Transformer, 4:1 Flux Coupled Balun Transformer 1 to 650 MHz

Rev. V2

M/A-COM Technology Solutions Inc. All rights reserved.

Information in this document is provided in connection with M/A-COM Technology Solutions Inc ("MACOM") products. These materials are provided by MACOM as a service to its customers and may be used for informational purposes only. Except as provided in MACOM's Terms and Conditions of Sale for such products or in any separate agreement related to this document, MACOM assumes no liability whatsoever. MACOM assumes no responsibility for errors or omissions in these materials. MACOM may make changes to specifications and product descriptions at any time, without notice. MACOM makes no commitment to update the information and shall have no responsibility whatsoever for conflicts or incompatibilities arising from future changes to its specifications and product descriptions. No license, express or implied, by estoppels or otherwise, to any intellectual property rights is granted by this document.

THESE MATERIALS ARE PROVIDED "AS IS" WITHOUT WARRANTY OF ANY KIND, EITHER EXPRESS OR IMPLIED, RELATING TO SALE AND/OR USE OF MACOM PRODUCTS INCLUDING LIABILITY OR WARRANTIES RELATING TO FITNESS FOR A PARTICULAR PURPOSE, CONSEQUENTIAL OR INCIDENTAL DAMAGES, MERCHANTABILITY, OR INFRINGEMENT OF ANY PATENT, COPYRIGHT OR OTHER INTELLECTUAL PROPERTY RIGHT. MACOM FURTHER DOES NOT WARRANT THE ACCURACY OR COMPLETENESS OF THE INFORMATION, TEXT, GRAPHICS OR OTHER ITEMS CONTAINED WITHIN THESE MATERIALS. MACOM SHALL NOT BE LIABLE FOR ANY SPECIAL, INDIRECT, INCIDENTAL, OR CONSEQUENTIAL DAMAGES, INCLUDING WITHOUT LIMITATION, LOST REVENUES OR LOST PROFITS, WHICH MAY RESULT FROM THE USE OF THESE MATERIALS.

MACOM products are not intended for use in medical, lifesaving or life sustaining applications. MACOM customers using or selling MACOM products for use in such applications do so at their own risk and agree to fully indemnify MACOM for any damages resulting from such improper use or sale.

⁴

M/A-COM Technology Solutions Inc. (MACOM) and its affiliates reserve the right to make changes to the product(s) or information contained herein without notice. Visit www.macom.com for additional data sheets and product information.