## 1:1 Transmission Line Transformer 4.5 - 3000 MHz


#### Features

- Surface Mount
- Wide Frequency range
- 1:1 Impedance
- Available on Tape and Reel
- RoHS Compliant and Pb Free
- 260°C Reflow Compatible
- Excellent Temperature Stability

#### Description

The MABA-008757-CT1160 is a 1:1 Transmission Line Transformer. The windings of this device are welded to the package substrate for improved reliability and eliminate lead content. This transformer is ideally suited for CATV and Satellite STB/Subscriber applications.

### Functional Schematic



## **Pin Configuration**

Pin #	Function	
1	Secondary Dot (Output 2)	
2	Not Connected	
3	Secondary (Output 1)	
4	Primary (Input)	
5	Primary Dot	

#### Electrical Specifications: Freq. = 4.5 - 3000 MHz, $T_A = 25^{\circ}C$ , $Z_0 = 75 \Omega$ , $P_{IN} = 0 \text{ dBm}$

Parameter	Conditions	Units	Min.	Тур.	Max.
Impedance Ratio	_	_	_	1:1	
Insertion Loss 1 (Pin 4 - Pin 3)	4.5 - 1200 MHz 1200 - 2000 MHz 2000 - 3000 MHz	dB	_	0.2 1.0 1.8	0.8 2.0 3.0
Insertion Loss 2 (Pin 4 - Pin 1)	4.5 - 50 MHz 500 - 1200 MHz 1200 - 2000 MHz 2000 - 3000 MHz	dB	_	0.7 0.4 0.5 1.2	0.9 0.5 2.0 3.0
Amplitude Balance	4.5 - 20 MHz 20 - 1000 MHz	dB	_	0.2 0.3	±1.2 ±1.0
Phase Balance (ref value 180°)	4.5 - 1000 MHz	o	_	0.03	±20
Input Return Loss (Pin 4)	4.5 - 1000 MHz	dB	16	26.30	—

## Ordering Information<sup>1</sup>

Part Number	Description
MABA-008757-CT1160	2000 piece reel
MABA-008757-CT11TB	sample board

1. All sample boards include 5 loose parts.

#### **Absolute Maximum Ratings**

Parameter	Absolute Maximum
Input RF Power	250 mW
DC Current	30 mA
Operating Temperature	-40°C to + 85°C

MACOM Technology Solutions Inc. (MACOM) and its affiliates reserve the right to make changes to the product(s) or information contained herein without notice. Visit <u>www.macom.com</u> for additional data sheets and product information.

1

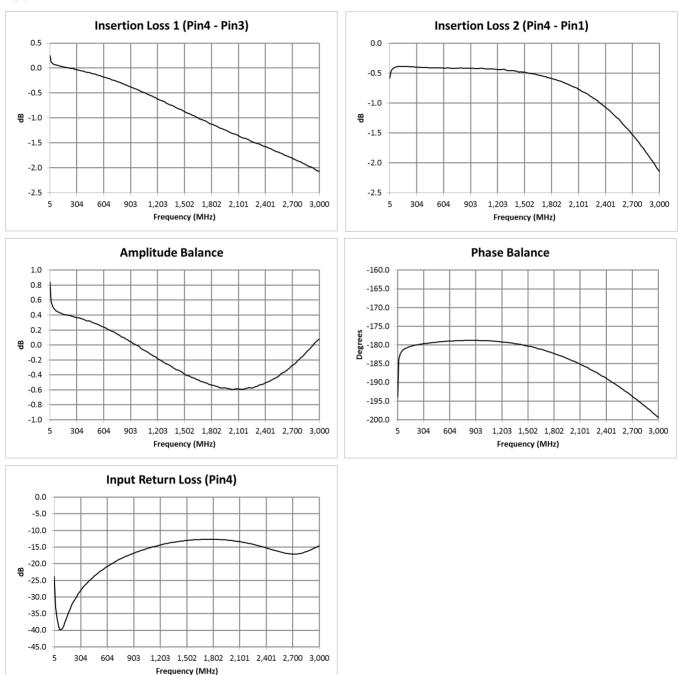


Rev. V2



## 1:1 Transmission Line Transformer 4.5 - 3000 MHz

Rev. V2



## Typical Performance Curves: $T_A = 25^{\circ}C$ , $Z_0 = 75 \Omega$ , $P_{IN} = 0 \text{ dBm}$

Full temperature plots available on request

2

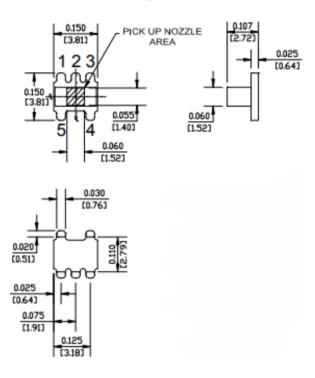
MACOM Technology Solutions Inc. (MACOM) and its affiliates reserve the right to make changes to the product(s) or information contained herein without notice. Visit <u>www.macom.com</u> for additional data sheets and product information.



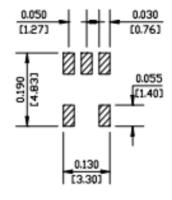
Rev. V2

## 1:1 Transmission Line Transformer 4.5 - 3000 MHz

### **Part Outline Drawing**



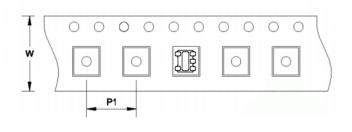
### **PCB** Footprint



PCB FOOTPRINT

- 1. Dimensions in mm
- 2. Tolerance: ±0.2 mm unless otherwise noted
- 3. Model number and lot code are printed on the reel
- 4. Plating finish: ENIG

## **Carrier Tape Orientation**



#### **Tape & Reel Information**

Parameter	Units	Value		
Qty per reel	-	2000		
Reel Size	mm	330		
Tape Width	mm	12.00		
Pitch	mm	8.00		
Orientation	-	F5		
Reference Application Note ANI-019 for orientation				

3

MACOM Technology Solutions Inc. (MACOM) and its affiliates reserve the right to make changes to the product(s) or information contained herein without notice. Visit <u>www.macom.com</u> for additional data sheets and product information.

1:1 Transmission Line Transformer 4.5 - 3000 MHz



Rev. V2

MACOM Technology Solutions Inc. All rights reserved.

Information in this document is provided in connection with MACOM Technology Solutions Inc ("MACOM") products. These materials are provided by MACOM as a service to its customers and may be used for informational purposes only. Except as provided in MACOM's Terms and Conditions of Sale for such products or in any separate agreement related to this document, MACOM assumes no liability whatsoever. MACOM assumes no responsibility for errors or omissions in these materials. MACOM may make changes to specifications and product descriptions at any time, without notice. MACOM makes no commitment to update the information and shall have no responsibility whatsoever for conflicts or incompatibilities arising from future changes to its specifications and product descriptions. No license, express or implied, by estoppels or otherwise, to any intellectual property rights is granted by this document.

THESE MATERIALS ARE PROVIDED "AS IS" WITHOUT WARRANTY OF ANY KIND, EITHER EXPRESS OR IMPLIED, RELATING TO SALE AND/OR USE OF MACOM PRODUCTS INCLUDING LIABILITY OR WARRANTIES RELATING TO FITNESS FOR A PARTICULAR PURPOSE, CONSEQUENTIAL OR INCIDENTAL DAMAGES, MERCHANTABILITY, OR INFRINGEMENT OF ANY PATENT, COPYRIGHT OR OTHER INTELLECTUAL PROPERTY RIGHT. MACOM FURTHER DOES NOT WARRANT THE ACCURACY OR COMPLETENESS OF THE INFORMATION, TEXT, GRAPHICS OR OTHER ITEMS CONTAINED WITHIN THESE MATERIALS. MACOM SHALL NOT BE LIABLE FOR ANY SPECIAL, INDIRECT, INCIDENTAL, OR CONSEQUENTIAL DAMAGES, INCLUDING WITHOUT LIMITATION, LOST REVENUES OR LOST PROFITS, WHICH MAY RESULT FROM THE USE OF THESE MATERIALS.

MACOM products are not intended for use in medical, lifesaving or life sustaining applications. MACOM customers using or selling MACOM products for use in such applications do so at their own risk and agree to fully indemnify MACOM for any damages resulting from such improper use or sale.

<sup>4</sup> 

MACOM Technology Solutions Inc. (MACOM) and its affiliates reserve the right to make changes to the product(s) or information contained herein without notice. Visit <u>www.macom.com</u> for additional data sheets and product information.