

1:4 E-Series RF Transmission Line Step-up Transformer 2 - 1000 MHz

Rev. V3

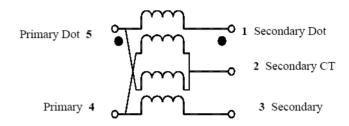
Features

- Surface Mount Package
- Wide Frequency Range
- 1:4 Impedance
- · CT on Secondary
- Lead Free
- RoHS* Compliant and 260°C reflow compatible

Description

The MABA-007569-ETK42T is a RoHS compliant 1:4 RF transmission line transformer in a surface mount package. The windings of this device are welded to the package substrate for improved reliability and to eliminate lead content. Ideally suited for high volume cellular and wireless application.

Schematic



Pin Configuration

Pin No.	Function	
1	Secondary Dot	
2	Secondary CT	
3	Secondary	
4	Primary	
5	Primary Dot	

Electrical Specifications: Freq. = 2 - 1000 MHz, T_A = 25°C, Z_0 = 50 Ω

Parameter	Test Conditions	Units	Min	Тур	Max
Insertion Loss	5.0 - 250 MHz 3.0 - 500 MHz 2.5 - 700 MHz 2.0 - 1000 MHz	dB	_	0.32	1.0 2.0 3.0 4.0
Amplitude Unbalance 2.0 - 300 MHz 300 - 1000 MHz		dB	_	_	0.3 2.0
Phase Unbalance	2.0 - 300 MHz 300 - 1000 MHz	Degrees	_	_	5 20

Electrical Specifications: Freq. = 2 - 1000 MHz, T_A = 25°C, Z_0 = 75 Ω

Parameter	Test Conditions	Units	Min	Тур	Max
Insertion Loss	8.0 - 250 MHz 5.0 - 500 MHz 4.0 - 700 MHz 700 - 1000 MHz	dB	_		1.0 2.0 3.0 4.5
Amplitude Unbalance	itude Unbalance 2.0 - 300 MHz 300 - 1000 MHz dB		_	_	0.3 2.0
Phase Unbalance	hase Unbalance 2.0 - 300 MHz Degrees —		_	5 20	

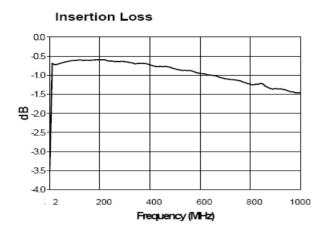
1

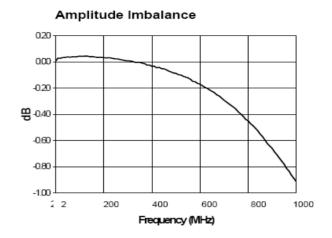


1:4 E-Series RF Transmission Line Step-up Transformer 2 - 1000 MHz

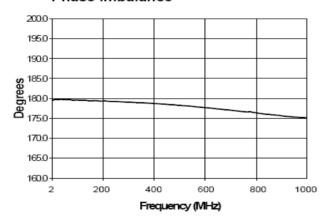
Rev. V3

Typical Performance Curves: Freq. = 2 - 1000 MHz, $T_A = 25$ °C, $Z_0 = 50 \Omega$





Phase Imbalance



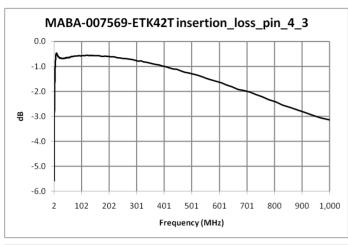
Temperature data available on request

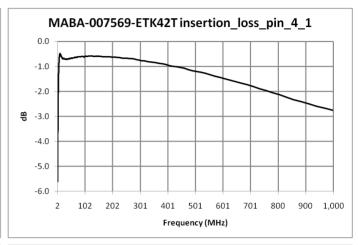


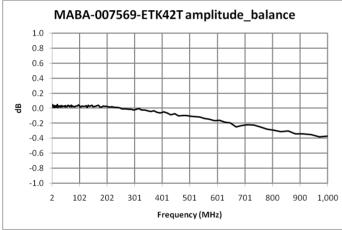
1:4 E-Series RF Transmission Line Step-up Transformer 2 - 1000 MHz

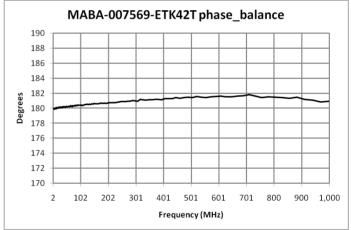
Rev. V3

Typical Performance Curves: Freq. = 2 - 1000 MHz, T_A = 25°C, Z_0 = 75 Ω









Temperature data available on request



1:4 E-Series RF Transmission Line Step-up Transformer 2 - 1000 MHz

Rev. V3

Absolute Maximum Ratings^{1,2}

Parameter	Rating
Input Power	250 mW
DC Current	30 mA
Operating Temperature	-40°C to +85°C
Storage Temperature	-55°C to +125°C

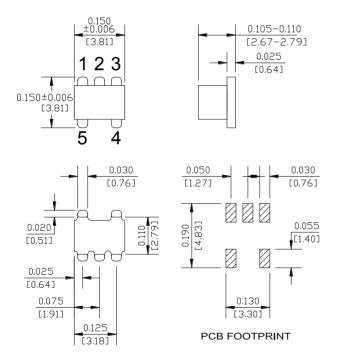
- Exceeding any one or combination of these limits may cause permanent damage to this device.
- MACOM does not recommend sustained operation near these survivability limits.

Ordering Information³

Part Number	Package
MABA-007569-ETK4-2T	2000 piece reel

3. Reference Application Note M513 for reel size information.

SM-22 package



Tape & Reel Information

Parameter	Units	Value
Qty per reel	-	2000
Reel size	mm	330
Tape width (W)	mm	12.00
Pitch (P ₁)	mm	8.00
A ₀	mm	4.0
B ₀	mm	4.3
K ₀	mm	2.9
Orientation	-	F5
Reference Application note ANI-019 for orientation		



1:4 E-Series RF Transmission Line Step-up Transformer 2 - 1000 MHz

Rev. V3

MACOM Technology Solutions Inc. All rights reserved.

Information in this document is provided in connection with MACOM Technology Solutions Inc ("MACOM") products. These materials are provided by MACOM as a service to its customers and may be used for informational purposes only. Except as provided in MACOM's Terms and Conditions of Sale for such products or in any separate agreement related to this document, MACOM assumes no liability whatsoever. MACOM assumes no responsibility for errors or omissions in these materials. MACOM may make changes to specifications and product descriptions at any time, without notice. MACOM makes no commitment to update the information and shall have no responsibility whatsoever for conflicts or incompatibilities arising from future changes to its specifications and product descriptions. No license, express or implied, by estoppels or otherwise, to any intellectual property rights is granted by this document.

THESE MATERIALS ARE PROVIDED "AS IS" WITHOUT WARRANTY OF ANY KIND, EITHER EXPRESS OR IMPLIED, RELATING TO SALE AND/OR USE OF MACOM PRODUCTS INCLUDING LIABILITY OR WARRANTIES RELATING TO FITNESS FOR A PARTICULAR PURPOSE, CONSEQUENTIAL OR INCIDENTAL DAMAGES, MERCHANTABILITY, OR INFRINGEMENT OF ANY PATENT, COPYRIGHT OR OTHER INTELLECTUAL PROPERTY RIGHT. MACOM FURTHER DOES NOT WARRANT THE ACCURACY OR COMPLETENESS OF THE INFORMATION, TEXT, GRAPHICS OR OTHER ITEMS CONTAINED WITHIN THESE MATERIALS. MACOM SHALL NOT BE LIABLE FOR ANY SPECIAL, INDIRECT, INCIDENTAL, OR CONSEQUENTIAL DAMAGES, INCLUDING WITHOUT LIMITATION, LOST REVENUES OR LOST PROFITS, WHICH MAY RESULT FROM THE USE OF THESE MATERIALS.

MACOM products are not intended for use in medical, lifesaving or life sustaining applications. MACOM customers using or selling MACOM products for use in such applications do so at their own risk and agree to fully indemnify MACOM for any damages resulting from such improper use or sale.