

Cascadable Amplifier 10 to 500 MHz

Rev. V3

Features

High Gain 2-Stage: 30 dB
Low Power Drain: 65 mW @ 5 V
Voltage Controlled Gain: 27 - 34 dB
Woo = 3 - 12 V

@ V_{CC} = 3 - 12 V • Low VSWR: 1.3:1

Description

The A83 RF amplifier is a discrete hybrid design, which uses thin film manufacturing processes for consistent performance and high reliability.

This 2 stage bipolar transistor feedback amplifier design displays impressive performance over a broadband frequency range. An active DC biasing network insures temperature-stable performance.

Both TO-8 and surface mount packages are hermetically sealed. MIL-STD-883 environmental screening is available.





SMA Connectorized

Ordering Information

Part Number	Package
MAAM-008200-000A83	TO-8
MAAM-008200-0SMA83	Surface Mount
MAAM-008200-00CA83	SMA Connectorized ¹

^{1.} The connectorized version is not RoHS compliant.

Electrical Specifications: $Z_0 = 50 \Omega$, $V_{CC} = +5 V_{DC}$

Downwoodow	Units	Typical	Guara	inteed
Parameter		25°C	0° to 50°C	-54° to +85°C1
Frequency	MHz	10 - 600	10 - 500	10 - 500
Small Signal Gain (min.)	dB	30	29	28
Gain Flatness (max.)	dB	±0.3	±0.5	±0.8
Reverse Isolation	dB	40	_	_
Noise Figure (max.)	dB	3.0	3.5	4.0
Power Output @ 1 dB comp. (min.)	dBm	-1.0	-2.0	-4.0
IP3	dBm	10	_	_
IP2	dBm	14	_	_
Second Order Harmonic IP	dBm	20	_	_
VSWR Input / Output (max.)		1.3:1 / 1.3:1	1.8:1 / 1.8:1	2.0:1 / 2.0:1
DC Current @ +5 V (max.)	mA	13	15	16

^{1.} Over temperature performance limits for part number CA83, guaranteed from 0°C to +50°C only.

MACOM Technology Solutions Inc. (MACOM) and its affiliates reserve the right to make changes to the product(s) or information contained herein without notice.

Visit www.macom.com for additional data sheets and product information.



Cascadable Amplifier 10 to 500 MHz

Rev. V3

Absolute Maximum Ratings

Parameter	Absolute Maximum	
Storage Temperature	-62°C to +125°C	
Case Temperature	+125°C	
DC Voltage	+13 V	
Continuous Input Power	+6 dBm	
Short Term Input power (1 minute max.)	50 mW	
Peak Power (3 µsec max.)	0.5 W	
"S" Series Burn-In Temperature (case)	+125°C	

Thermal Data: $V_{CC} = +15 V_{DC}$

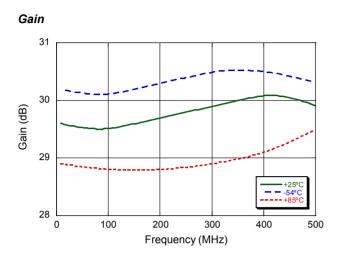
Parameter	Rating
Thermal Resistance θ_{jc}	45°C/W
Transistor Power Dissipation P _d	0.193 W
Junction Temperature Rise Above Case T_{jc}	9°C



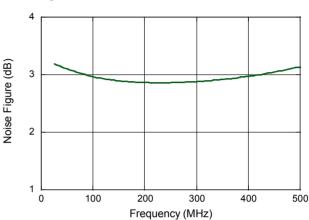
Cascadable Amplifier 10 to 500 MHz

Rev. V3

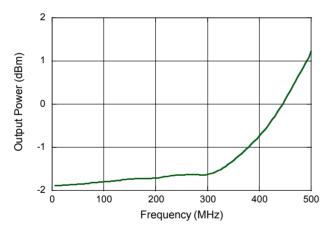
Typical Performance Curves



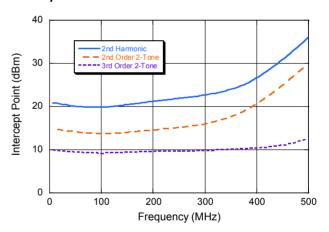
Noise Figure



Output Power @ 1dB Gain Compression

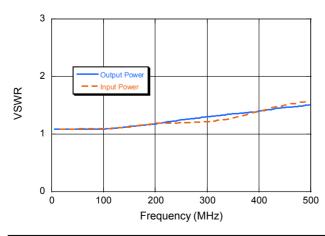


Intercept Point



VSWR

3



MACOM Technology Solutions Inc. (MACOM) and its affiliates reserve the right to make changes to the product(s) or information contained herein without notice.

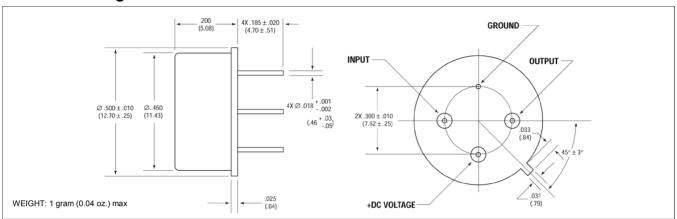
Visit www.macom.com for additional data sheets and product information.



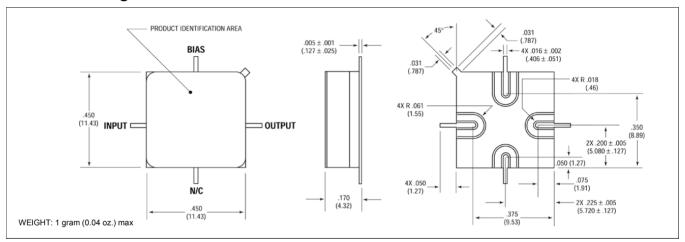
Cascadable Amplifier 10 to 500 MHz

Rev. V3

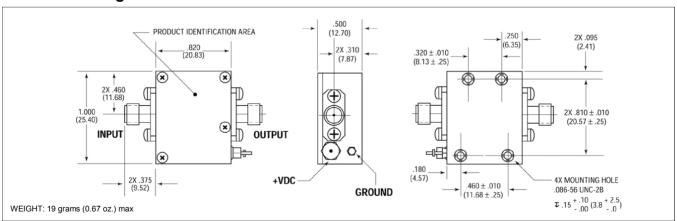
Outline Drawing: TO-8*



Outline Drawing: Surface Mount*



Outline Drawing: SMA Connectorized*



* Dimensions are inches (millimeters) ±0.015 (0.38) unless otherwise specified.

MACOM Technology Solutions Inc. (MACOM) and its affiliates reserve the right to make changes to the product(s) or information contained herein without notice.

Visit www.macom.com for additional data sheets and product information.



Cascadable Amplifier 10 to 500 MHz

Rev. V3

MACOM Technology Solutions Inc. All rights reserved.

Information in this document is provided in connection with MACOM Technology Solutions Inc ("MACOM") products. These materials are provided by MACOM as a service to its customers and may be used for informational purposes only. Except as provided in MACOM's Terms and Conditions of Sale for such products or in any separate agreement related to this document, MACOM assumes no liability whatsoever. MACOM assumes no responsibility for errors or omissions in these materials. MACOM may make changes to specifications and product descriptions at any time, without notice. MACOM makes no commitment to update the information and shall have no responsibility whatsoever for conflicts or incompatibilities arising from future changes to its specifications and product descriptions. No license, express or implied, by estoppels or otherwise, to any intellectual property rights is granted by this document.

THESE MATERIALS ARE PROVIDED "AS IS" WITHOUT WARRANTY OF ANY KIND, EITHER EXPRESS OR IMPLIED, RELATING TO SALE AND/OR USE OF MACOM PRODUCTS INCLUDING LIABILITY OR WARRANTIES RELATING TO FITNESS FOR A PARTICULAR PURPOSE, CONSEQUENTIAL OR INCIDENTAL DAMAGES, MERCHANTABILITY, OR INFRINGEMENT OF ANY PATENT, COPYRIGHT OR OTHER INTELLECTUAL PROPERTY RIGHT. MACOM FURTHER DOES NOT WARRANT THE ACCURACY OR COMPLETENESS OF THE INFORMATION, TEXT, GRAPHICS OR OTHER ITEMS CONTAINED WITHIN THESE MATERIALS. MACOM SHALL NOT BE LIABLE FOR ANY SPECIAL, INDIRECT, INCIDENTAL, OR CONSEQUENTIAL DAMAGES, INCLUDING WITHOUT LIMITATION, LOST REVENUES OR LOST PROFITS, WHICH MAY RESULT FROM THE USE OF THESE MATERIALS.

MACOM products are not intended for use in medical, lifesaving or life sustaining applications. MACOM customers using or selling MACOM products for use in such applications do so at their own risk and agree to fully indemnify MACOM for any damages resulting from such improper use or sale.