

#### **Double-Balanced Mixer**

Rev. V3

#### **Features**

- LO 5 TO 500 MHz
- RF 5 TO 500 MHz
- IF DC TO 500 MHz
- LO DRIVE +7 dBm (nominal)
- HIGH ISOLATION 40 dB (TYP.)

#### **Description**

The M6E-50 is a double balanced mixer, designed for use in military, commercial and test equipment applications. The design utilizes Schottky ring quad diodes and broadband ferrite baluns to attain excellent performance. This mixer can also be used as a phase detector and/or bi-phase modulator since the IF port is DC coupled to the diodes. Environmental screening available to MIL-STD-883, MIL-STD-202, or MIL-DTL-28837, consult factory.



#### **Ordering Information**

Part Number	Package
M6E-50	Relay Header

## Electrical Specifications: $Z_0 = 50\Omega$ Lo = +7 dBm (Downconverter application only)

Parameter Test Conditions		Units	Typical	Guaranteed	
raiailletei	rarameter rest conditions			+25°C	-54° to +85°C
SSB Conversion Loss	$fR = 10 \ to \ 100 \ MHz \ , fL = 10 \ to \ 100 \ MHz \ , fl = 10 \ to \ 100 \ MHz \ , fl = 100 \ to \ 200 \ MHz \ , fl = 10$		6.5	7.0	7.5
(max) & SSB Noise			7.5	8.0	8.5
Figure (max)			8.5	9.0	9.0
Isolation, L to R (min)	fL = 5 to 50 MHz		50	40	38
	fL = 50 to 500 MHz		35	30	28
Isolation, L to I (min)	fL = 5 to 50 MHz	dB	45	35	33
	fL = 50 to 500 MHz	dB	30	25	23

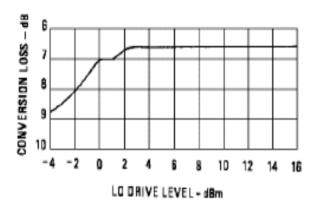


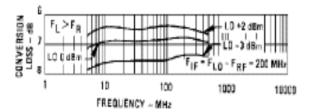
#### **Double-Balanced Mixer**

Rev. V3

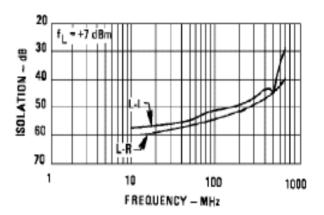
### **Typical Performance Curves**

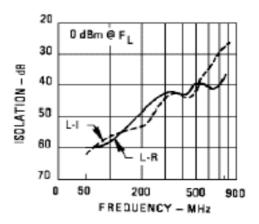
### Conversion Loss





#### Isolation







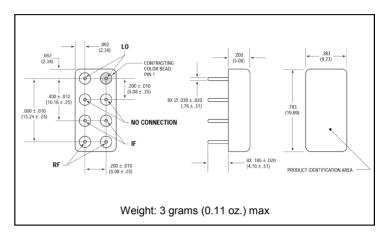
### **Double-Balanced Mixer**

Rev. V3

#### **Absolute Maximum Ratings**

Parameter	Absolute Maximum		
Operating Temperature	-54°C to +100°C		
Storage Temperature	-65°C to +100°C		
Peak Input Power	+17 dBm max @ +25°C dBm max @ +100°C		
Peak Input Current	50 mA DC		

## Outline Drawing: Relay Header \*



\* Dimensions are inches (millimeters) ±0.015 (0.38) unless otherwise specified.

# M6E-50



#### **Double-Balanced Mixer**

Rev. V3

#### M/A-COM Technology Solutions Inc. All rights reserved.

Information in this document is provided in connection with M/A-COM Technology Solutions Inc ("MACOM") products. These materials are provided by MACOM as a service to its customers and may be used for informational purposes only. Except as provided in MACOM's Terms and Conditions of Sale for such products or in any separate agreement related to this document, MACOM assumes no liability whatsoever. MACOM assumes no responsibility for errors or omissions in these materials. MACOM may make changes to specifications and product descriptions at any time, without notice. MACOM makes no commitment to update the information and shall have no responsibility whatsoever for conflicts or incompatibilities arising from future changes to its specifications and product descriptions. No license, express or implied, by estoppels or otherwise, to any intellectual property rights is granted by this document.

THESE MATERIALS ARE PROVIDED "AS IS" WITHOUT WARRANTY OF ANY KIND, EITHER EXPRESS OR IMPLIED, RELATING TO SALE AND/OR USE OF MACOM PRODUCTS INCLUDING LIABILITY OR WARRANTIES RELATING TO FITNESS FOR A PARTICULAR PURPOSE, CONSEQUENTIAL OR INCIDENTAL DAMAGES, MERCHANTABILITY, OR INFRINGEMENT OF ANY PATENT, COPYRIGHT OR OTHER INTELLECTUAL PROPERTY RIGHT. MACOM FURTHER DOES NOT WARRANT THE ACCURACY OR COMPLETENESS OF THE INFORMATION, TEXT, GRAPHICS OR OTHER ITEMS CONTAINED WITHIN THESE MATERIALS. MACOM SHALL NOT BE LIABLE FOR ANY SPECIAL, INDIRECT, INCIDENTAL, OR CONSEQUENTIAL DAMAGES, INCLUDING WITHOUT LIMITATION, LOST REVENUES OR LOST PROFITS, WHICH MAY RESULT FROM THE USE OF THESE MATERIALS.

MACOM products are not intended for use in medical, lifesaving or life sustaining applications. MACOM customers using or selling MACOM products for use in such applications do so at their own risk and agree to fully indemnify MACOM for any damages resulting from such improper use or sale.