

# **Triple-Balanced Mixer**

Rev. V2

#### **Features**

- LO 2 TO 26 GHz
- RF 2 TO 26 GHz
- IF 0.1 TO 6 GHz
- LO DRIVE +10 dBm (nominal)
- HIGH COMPRESSION POINT
- VERY WIDE BANDWIDTH


### **Description**

The M53 is a triple balanced mixer, designed for use in military, commercial and test equipment applications. The design utilizes Schottky ring quad diodes and broadband soft dielectric baluns to attain excellent performance. The use of high temperature solder and welded assembly processes used internally makes it ideal for use in manual, semi-automated assembly. Environmental screening available to MIL-STD-883, MIL-STD-202 or MIL-DTL-28837, consult factory.

# **Ordering Information**

Part Number	Package	
M53	Minpac	
M53C	SMA Connectorized	

### **Product Image**



# Electrical Specifications: $Z_0 = 50\Omega$ Lo = +10 dBm (Downconverter application only)

Parameter	Test Conditions	Units	Typical	Guaranteed	
	rest Conditions			+25°C	-54° to +85°C *
SSB Conversion Loss (max) & SSB Noise Figure (max)	fR = 8 to 18 GHz, fL =8 to 18 GHz, fI =0.1 to 4 GHz fR = 2 to 8 GHz, fL =2 to 8 GHz, fI =1 to 4 GHz fR = 2 to 18 GHz, fL =2 to 18 GHz, fI =0.1 to 5 GHz fR = 18 to 26 GHz, fL =18 to 26 GHz, fI =0.1 to 6 GHz	dB dB dB	7.5 8.0 8.5 9.5	9.5 10.0 10.5 12.5	10.0 10.5 11.0 13.0
Isolation, L to R (min)	fL = 2 to 26 GHz fL = 4 to 19 GHz	dB dB	18 25	15 20	13 18
Isolation, L to I (min)	fL = 2 to 20 GHz fL = 20 to 26 GHz	dB dB	30 20	22 15	20 13
1 dB Conversion Comp.	fL @ +10 dBm	dBm	+5		
Input IP3	fR1 =3.75 GHz @ -6 dBm, fR2 =3.76 GHz @ -6 dBm, fL=4 GHz @ 10 dBm fR1= 13 GHz @ -6 dBm, fR2 = 13.01 GHz @ -6 dBm, fL = 11 GHz @ 10 dBm fR1= 20 GHz @ -6 dBm, fR2 = 20.01 GHz @ -6 dBm, fL = 24 GHz @ 10 dBm	dBm dBm dBm	+16 +16 +13		

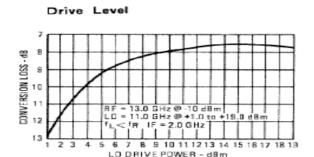
 $<sup>^{\</sup>star}$  The M53C specification limits apply at 0°C to +50°C.



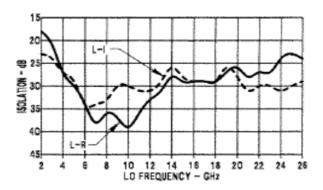
# **Triple-Balanced Mixer**

Rev. V2

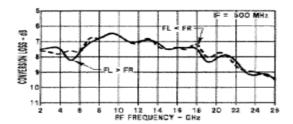
## **Typical Performance Curves**

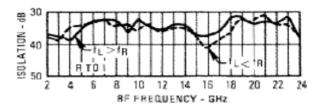


#### Isolation vs. Frequency



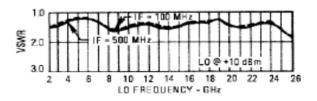
#### Conversion Loss vs. Frequency

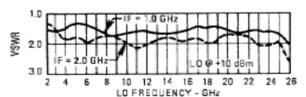


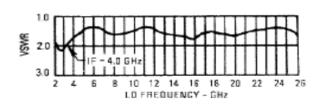


# 

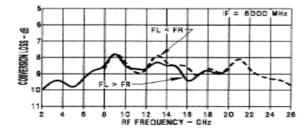
#### I-Port VSWR







#### Conversion Loss vs. Frequency





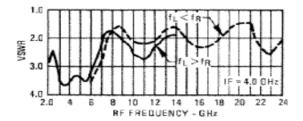
# **Triple-Balanced Mixer**

Rev. V2

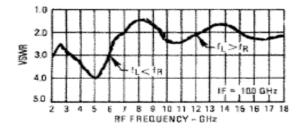
### **Absolute Maximum Ratings**

Parameter	Absolute Maximum	
Operating Temperature	-54°C to +100°C	
Storage Temperature	-65°C to +100°C	
Peak Input Power	+26 dBm max @ +25°C +22 dBm max @ +100°C	
Peak Input Current	mA DC	

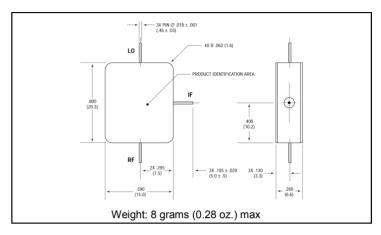
#### R-Port VSWR



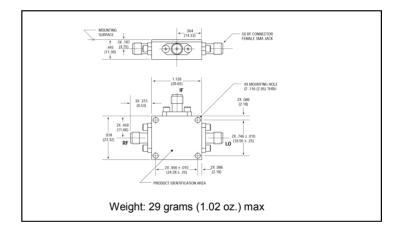
#### R-Port VSWR



# Outline Drawing: Minpac \*

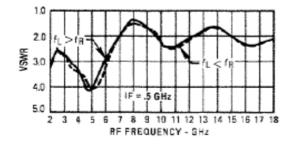


### Outline Drawing: SMA Connectorized \*

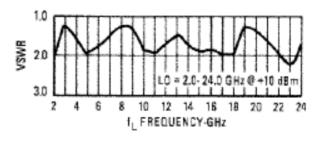


\* Dimensions are inches (millimeters) ±0.015 (0.38) unless otherwise specified.

#### R-Port VSWR



#### L-Port VSWR



# M53 / M53C



# **Triple-Balanced Mixer**

Rev. V2

#### M/A-COM Technology Solutions Inc. All rights reserved.

Information in this document is provided in connection with M/A-COM Technology Solutions Inc ("MACOM") products. These materials are provided by MACOM as a service to its customers and may be used for informational purposes only. Except as provided in MACOM's Terms and Conditions of Sale for such products or in any separate agreement related to this document, MACOM assumes no liability whatsoever. MACOM assumes no responsibility for errors or omissions in these materials. MACOM may make changes to specifications and product descriptions at any time, without notice. MACOM makes no commitment to update the information and shall have no responsibility whatsoever for conflicts or incompatibilities arising from future changes to its specifications and product descriptions. No license, express or implied, by estoppels or otherwise, to any intellectual property rights is granted by this document.

THESE MATERIALS ARE PROVIDED "AS IS" WITHOUT WARRANTY OF ANY KIND, EITHER EXPRESS OR IMPLIED, RELATING TO SALE AND/OR USE OF MACOM PRODUCTS INCLUDING LIABILITY OR WARRANTIES RELATING TO FITNESS FOR A PARTICULAR PURPOSE, CONSEQUENTIAL OR INCIDENTAL DAMAGES, MERCHANTABILITY, OR INFRINGEMENT OF ANY PATENT, COPYRIGHT OR OTHER INTELLECTUAL PROPERTY RIGHT. MACOM FURTHER DOES NOT WARRANT THE ACCURACY OR COMPLETENESS OF THE INFORMATION, TEXT, GRAPHICS OR OTHER ITEMS CONTAINED WITHIN THESE MATERIALS. MACOM SHALL NOT BE LIABLE FOR ANY SPECIAL, INDIRECT, INCIDENTAL, OR CONSEQUENTIAL DAMAGES, INCLUDING WITHOUT LIMITATION, LOST REVENUES OR LOST PROFITS, WHICH MAY RESULT FROM THE USE OF THESE MATERIALS.

MACOM products are not intended for use in medical, lifesaving or life sustaining applications. MACOM customers using or selling MACOM products for use in such applications do so at their own risk and agree to fully indemnify MACOM for any damages resulting from such improper use or sale.