

Triple-Balanced Mixer

Rev. V2

Features

- LO 2.0 TO 26.0 GHz
- RF 2.0 TO 26.0 GHz
- IF 1.0 TO 15.0 GHz
- LO DRIVE +10 dBm (nominal)
- HIGH COMPRESSION POINT
- VERY WIDE BANDWIDTH


Description

The M50 is a triple balanced mixer, designed for use in military, commercial and test equipment applications. The design utilizes Schottky ring quad diodes and broadband soft dielectric baluns to attain excellent performance. The use of high temperature solder and welded assembly processes used internally makes it ideal for use in manual, semi-automated assembly. Environmental screening available to MIL-STD-883, MIL-STD-202 or MIL-DTL-28837, consult factory.

Ordering Information

Part Number	Package	
M50	Minpac	
M50C	SMA Connectorized	

Product Image



Electrical Specifications: $Z_0 = 50\Omega$ Lo = +10 dBm (Downconverter application only)

Parameter	Test Conditions	Units	Typical	Guaranteed	
Parameter	rest Conditions			+25°C	-54° to +85°C *
SSB Conversion Loss (max) & SSB Noise Figure (max)	fR = 2.5 to 18 GHz, fL =2 to 18 GHz, fl =2 to 10 GHz fR = 2 to 18 GHz, fL =2 to 26 GHz, fl =2 to 12 GHz fR = 2 to 26 GHz, fL =2 to 26 GHz, fl =2 to 15 GHz	dB dB dB	7.5 8.0 9.0	9.5 10.5 11.5	10.0 11.0 12.0
Isolation, L to R (min)	fL = 2 to 3 GHz fL = 3 to 26 GHz	dB dB	30 22	15 20	13 18
Isolation, L to I (min)	fL = 2 to 7 GHz fL = 7 to 26 GHz	dB dB	30 22	15 20	13 20
1 dB Conversion Comp.	fL @ +10 dBm	dBm	+5		
Input IP3	fR1 =5 GHz @ -6 dBm, fR2 =5.01 GHz @ -6 dBm, fL=8 GHz @ 10 dBm fR1= 25 GHz @ -6 dBm, fR2 = 25.01 GHz @ -6 dBm, fL = 15 GHz @ 10 dBm	dBm dBm	+15 +15		

^{*} The M50C specification limits apply at 0°C to +50°C.

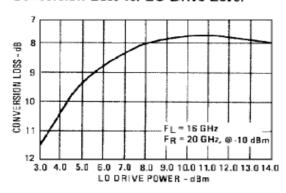


Triple-Balanced Mixer

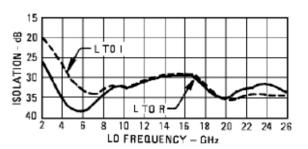
Rev. V2

Typical Performance Curves

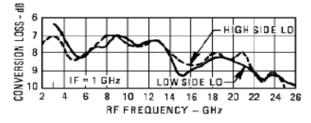
Conversion Loss vs. LO Drive Level

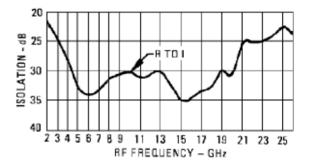


Isolation vs. Frequency

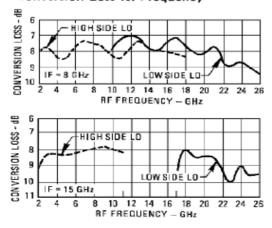


Conversion Loss vs. Frequency

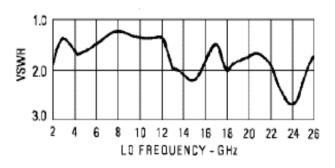




Conversion Loss vs. Frequency



L-Port VSWR





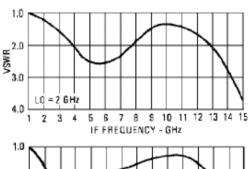
Triple-Balanced Mixer

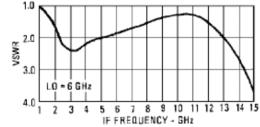
Rev. V2

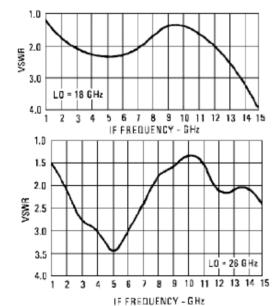
Absolute Maximum Ratings

Parameter	Absolute Maximum		
Operating Temperature	-54°C to +100°C		
Storage Temperature	-65°C to +100°C		
Peak Input Power	+26 dBm max @ +25°C +22 dBm max @ +100°C		
Peak Input Current	mA DC		

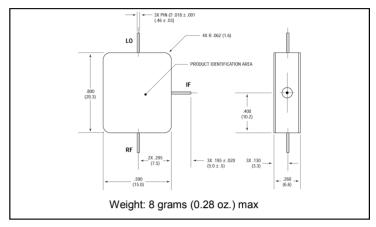
I-Port VSWR



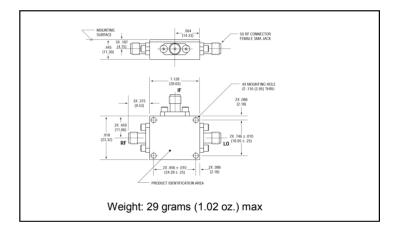




Outline Drawing: Minpac *

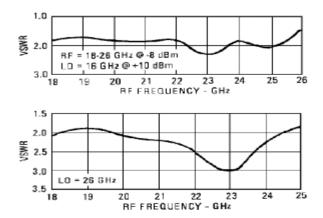


Outline Drawing: SMA Connectorized *



Dimensions are inches (millimeters) ±0.015 (0.38) unless otherwise specified.

R-Port VSWR



M50 / M50C



Triple-Balanced Mixer

Rev. V2

M/A-COM Technology Solutions Inc. All rights reserved.

Information in this document is provided in connection with M/A-COM Technology Solutions Inc ("MACOM") products. These materials are provided by MACOM as a service to its customers and may be used for informational purposes only. Except as provided in MACOM's Terms and Conditions of Sale for such products or in any separate agreement related to this document, MACOM assumes no liability whatsoever. MACOM assumes no responsibility for errors or omissions in these materials. MACOM may make changes to specifications and product descriptions at any time, without notice. MACOM makes no commitment to update the information and shall have no responsibility whatsoever for conflicts or incompatibilities arising from future changes to its specifications and product descriptions. No license, express or implied, by estoppels or otherwise, to any intellectual property rights is granted by this document.

THESE MATERIALS ARE PROVIDED "AS IS" WITHOUT WARRANTY OF ANY KIND, EITHER EXPRESS OR IMPLIED, RELATING TO SALE AND/OR USE OF MACOM PRODUCTS INCLUDING LIABILITY OR WARRANTIES RELATING TO FITNESS FOR A PARTICULAR PURPOSE, CONSEQUENTIAL OR INCIDENTAL DAMAGES, MERCHANTABILITY, OR INFRINGEMENT OF ANY PATENT, COPYRIGHT OR OTHER INTELLECTUAL PROPERTY RIGHT. MACOM FURTHER DOES NOT WARRANT THE ACCURACY OR COMPLETENESS OF THE INFORMATION, TEXT, GRAPHICS OR OTHER ITEMS CONTAINED WITHIN THESE MATERIALS. MACOM SHALL NOT BE LIABLE FOR ANY SPECIAL, INDIRECT, INCIDENTAL, OR CONSEQUENTIAL DAMAGES, INCLUDING WITHOUT LIMITATION, LOST REVENUES OR LOST PROFITS, WHICH MAY RESULT FROM THE USE OF THESE MATERIALS.

MACOM products are not intended for use in medical, lifesaving or life sustaining applications. MACOM customers using or selling MACOM products for use in such applications do so at their own risk and agree to fully indemnify MACOM for any damages resulting from such improper use or sale.