M2T / M2TC

Triple-Balanced Mixer

Features

- LO 10 to 2400 MHz
- RF 10 to 2400 MHz
- IF 10 to 1000 MHz
- Lo Drive: 13 dBm (nominal)
- High Intercept: 22 dBm
- High Isolation: 40 dB

Description

The M2T is a triple balanced mixer, designed for use in military, commercial and test equipment applications. The design utilizes Schottky ring quad diodes and broadband soft dielectric baluns to attain excellent performance. The use of high temperature solder and welded assembly processes used internally makes it ideal for use in manual, semiautomated assembly.

Environmental screening available to MIL-STD-883, MIL-STD-202 or MIL-DTL-28837, consult factory.





TO-8

SMA connectorized

Ordering Information

Part Number	Package	
M2T	TO-8	
M2TC	SMA Connectorized	

Electrical Specifications: $Z_0 = 50 \Omega$, Lo = +13 dBm (Downconverter application only)

	Test Conditions	Units	Typical	Guaranteed	
Parameter			+25°C	+25°C	-54° to +85°C ¹
SSB Conversion Loss (max.) & SSB Noise Figure (max.)	fR = 0.01 - 2.4 GHz, fL = 0.01 - 2.4 GHz, fI = 0.05 - 1 GHz fR = 0.01 - 2.4 GHz, fL = 0.01 - 2.4 GHz, fI = 0.01 - 1 GHz fR = 0.5 - 1.5 GHz, fL = 0.5 - 1.5 GHz, fI = 0.01 - 1 GHz	dB	7.5 9.0 7.0	9.5 10.0 8.5	10.0 10.5 9.0
Isolation, L to R (min.)	fL = 0.01 - 1.2 GHz fL = 1.2 - 2.4 GHz	dB	40 40	35 30	33 28
Isolation, L to I (min.)	fL = 0.01 - 1.2 GHz fL = 1.2 - 2.4 GHz	dB	40 40	35 30	33 28
1 dB Conversion Comp.	fL @ +13 dBm	dBm	+11	_	_
Input IP3	_	dBm	+22		_

1. The M2TC specification limits apply at 0°C to +50°C.

Absolute Maximum Ratings

Parameter	Absolute Maximum		
Peak Input Power	25 dBm @ +25℃ 4 dBm @ +100℃		
Peak Input Current	Input Current 75 mA DC		
Operating Temperature	-54°C to +100°C		
Storage Temperature	-65°C to +100°C		

1

MACOM Technology Solutions Inc. (MACOM) and its affiliates reserve the right to make changes to the product(s) or information contained herein without notice. Visit <u>www.macom.com</u> for additional data sheets and product information.



Rev. V5

M2T / M2TC

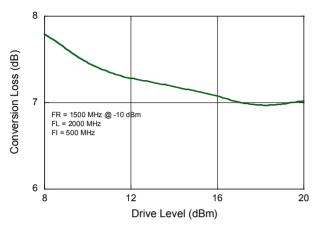
Triple-Balanced Mixer



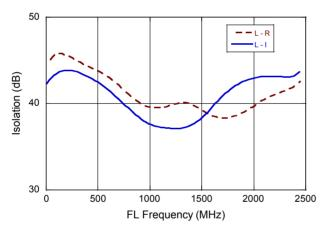
Rev. V5

Typical Performance Curves

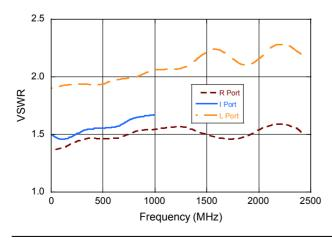
Conversion Loss



Isolation

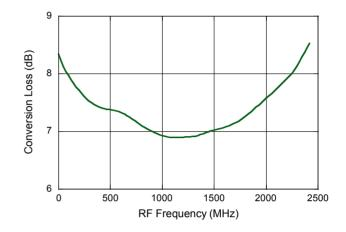


VSWR



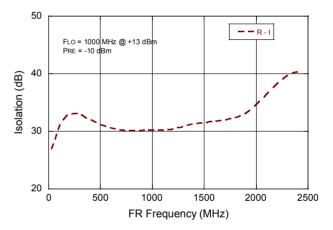
2

MACOM Technology Solutions Inc. (MACOM) and its affiliates reserve the right to make changes to the product(s) or information contained herein without notice. Visit <u>www.macom.com</u> for additional data sheets and product information.



Isolation

Conversion Loss



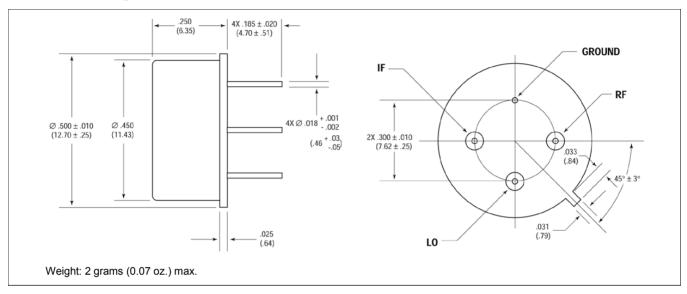
M2T / M2TC

Triple-Balanced Mixer

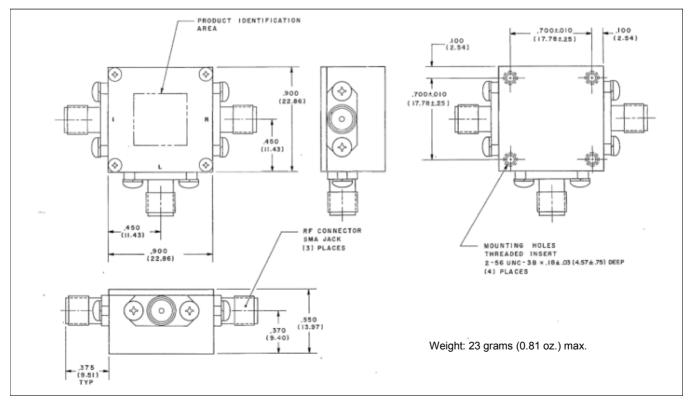
Rev. V5

MACOM

Outline Drawing: TO-8*



Outline Drawing: SMA Connectorized*



- * Dimensions are inches (millimeters) ±0.015 (0.38) unless otherwise specified.
 - MACOM Technology Solutions Inc. (MACOM) and its affiliates reserve the right to make changes to the product(s) or information contained herein without notice. Visit <u>www.macom.com</u> for additional data sheets and product information.

3





Rev. V5

MACOM Technology Solutions Inc. All rights reserved.

Information in this document is provided in connection with MACOM Technology Solutions Inc ("MACOM") products. These materials are provided by MACOM as a service to its customers and may be used for informational purposes only. Except as provided in MACOM's Terms and Conditions of Sale for such products or in any separate agreement related to this document, MACOM assumes no liability whatsoever. MACOM assumes no responsibility for errors or omissions in these materials. MACOM may make changes to specifications and product descriptions at any time, without notice. MACOM makes no commitment to update the information and shall have no responsibility whatsoever for conflicts or incompatibilities arising from future changes to its specifications and product descriptions. No license, express or implied, by estoppels or otherwise, to any intellectual property rights is granted by this document.

THESE MATERIALS ARE PROVIDED "AS IS" WITHOUT WARRANTY OF ANY KIND, EITHER EXPRESS OR IMPLIED, RELATING TO SALE AND/OR USE OF MACOM PRODUCTS INCLUDING LIABILITY OR WARRANTIES RELATING TO FITNESS FOR A PARTICULAR PURPOSE, CONSEQUENTIAL OR INCIDENTAL DAMAGES, MERCHANTABILITY, OR INFRINGEMENT OF ANY PATENT, COPYRIGHT OR OTHER INTELLECTUAL PROPERTY RIGHT. MACOM FURTHER DOES NOT WARRANT THE ACCURACY OR COMPLETENESS OF THE INFORMATION, TEXT, GRAPHICS OR OTHER ITEMS CONTAINED WITHIN THESE MATERIALS. MACOM SHALL NOT BE LIABLE FOR ANY SPECIAL, INDIRECT, INCIDENTAL, OR CONSEQUENTIAL DAMAGES, INCLUDING WITHOUT LIMITATION, LOST REVENUES OR LOST PROFITS, WHICH MAY RESULT FROM THE USE OF THESE MATERIALS.

MACOM products are not intended for use in medical, lifesaving or life sustaining applications. MACOM customers using or selling MACOM products for use in such applications do so at their own risk and agree to fully indemnify MACOM for any damages resulting from such improper use or sale.

⁴

MACOM Technology Solutions Inc. (MACOM) and its affiliates reserve the right to make changes to the product(s) or information contained herein without notice. Visit <u>www.macom.com</u> for additional data sheets and product information.