

# Cascadable Amplifier 10 to 250 MHz

Rev. V3

#### **Features**

• TWO STAGE: 27 dB GAIN (TYP.)

LOW VSWR: 1.2:1 (TYP.)

• EXTRA SMALL SIZE: TO-5 PACKAGE

#### **Description**


The EA54 RF amplifier is a discrete hybrid design, which uses thin film manufacturing processes for accurate performance and high reliability.

This single stage bipolar transistor feedback amplifier design displays impressive performance over a broadband frequency range. The unit is packaged in a TO-5 hermetically sealed, and MIL-STD-883 environmental screening is available.

#### **Ordering Information**

Part Number	Package
EA54	TO-5

#### **Product Image**



# Electrical Specifications: $Z_0 = 50\Omega$ , $V_{CC} = +5 V_{DC}$

Parameter	Units	Typical	Guaranteed	
Farameter			0° to 50°C	-54° to +85°C
Frequency	MHz	5-350	10-250	10-250
Small Signal Gain (min)	dB	27.0	25.0	24.0
Gain Flatness (max)	dB	±0.7	±1.0	±1.2
Noise Figure (max)	dB	3.8	4.5	5.0
Power Output @ 1 dB Compression (min)	dBm	+5.0	+4.0	+2.0
IP3	dBm	+16		
IP2	dBm	+28		
2nd Order Harmonic IP	dBm	+33		
VSWR Input / Output (max)		1.2:1	1.7:1	1.8:1
DC Current @ 5 Volts (max)	mA	30	33	36

### **Absolute Maximum Ratings**

Parameter	Absolute Maximum	
Storage Temperature	-62°C to +125°C	
Case Temperature	+125°C	
DC Voltage	+7 V	
Continuous Input Power	13 dBm	
CW Input power (1 minute max.)	50 mW	
Peak Power (3 µsec max.)	0.5 W	
"S" Series Burn-In Temperature (case)	+125°C	

## Thermal Data: $V_{CC} = +5 V_{DC}$

Parameter	Rating	
Thermal Resistance $\theta_{jc}$	45°C/W	
Transistor Power Dissipation P <sub>d</sub>	0.047 W	
Junction Temperature Rise Above Case T <sub>jc</sub>	2°C	

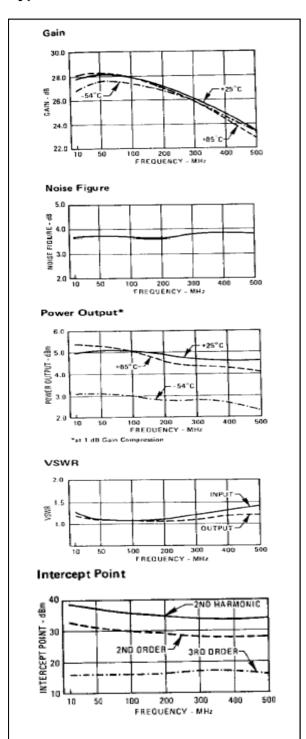
1



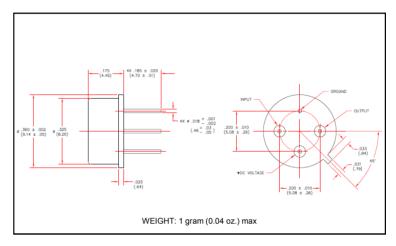
Cascadable Amplifier 10 to 250 MHz

Rev. V3

# **Typical Performance Curves at +25°C**



## Outline Drawing: TO-5 \*



\* Dimensions are inches (millimeters) ±0.015 (0.38) unless otherwise specified.

# **EA54**



Cascadable Amplifier 10 to 250 MHz

Rev. V3

#### M/A-COM Technology Solutions Inc. All rights reserved.

Information in this document is provided in connection with M/A-COM Technology Solutions Inc ("MACOM") products. These materials are provided by MACOM as a service to its customers and may be used for informational purposes only. Except as provided in MACOM's Terms and Conditions of Sale for such products or in any separate agreement related to this document, MACOM assumes no liability whatsoever. MACOM assumes no responsibility for errors or omissions in these materials. MACOM may make changes to specifications and product descriptions at any time, without notice. MACOM makes no commitment to update the information and shall have no responsibility whatsoever for conflicts or incompatibilities arising from future changes to its specifications and product descriptions. No license, express or implied, by estoppels or otherwise, to any intellectual property rights is granted by this document.

THESE MATERIALS ARE PROVIDED "AS IS" WITHOUT WARRANTY OF ANY KIND, EITHER EXPRESS OR IMPLIED, RELATING TO SALE AND/OR USE OF MACOM PRODUCTS INCLUDING LIABILITY OR WARRANTIES RELATING TO FITNESS FOR A PARTICULAR PURPOSE, CONSEQUENTIAL OR INCIDENTAL DAMAGES, MERCHANTABILITY, OR INFRINGEMENT OF ANY PATENT, COPYRIGHT OR OTHER INTELLECTUAL PROPERTY RIGHT. MACOM FURTHER DOES NOT WARRANT THE ACCURACY OR COMPLETENESS OF THE INFORMATION, TEXT, GRAPHICS OR OTHER ITEMS CONTAINED WITHIN THESE MATERIALS. MACOM SHALL NOT BE LIABLE FOR ANY SPECIAL, INDIRECT, INCIDENTAL, OR CONSEQUENTIAL DAMAGES, INCLUDING WITHOUT LIMITATION, LOST REVENUES OR LOST PROFITS, WHICH MAY RESULT FROM THE USE OF THESE MATERIALS.

MACOM products are not intended for use in medical, lifesaving or life sustaining applications. MACOM customers using or selling MACOM products for use in such applications do so at their own risk and agree to fully indemnify MACOM for any damages resulting from such improper use or sale.